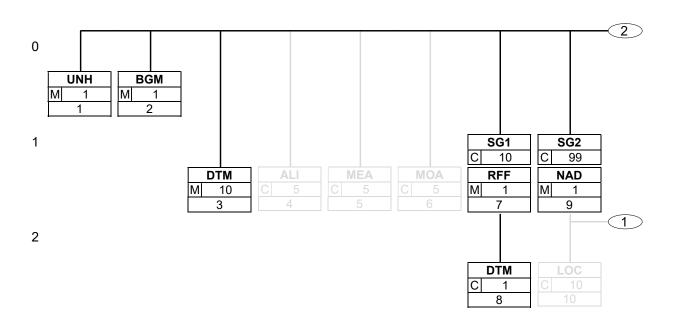
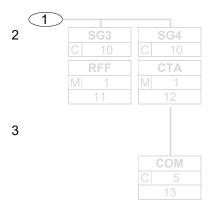
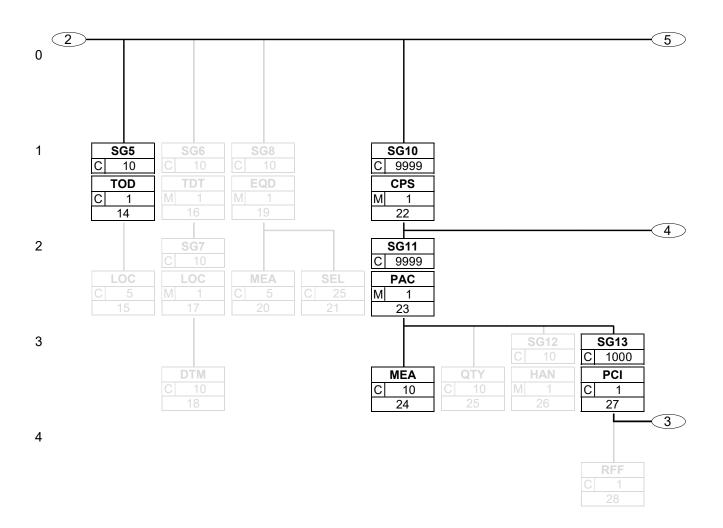
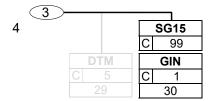


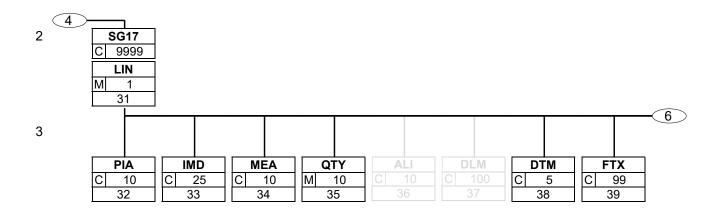
Harmonized Order to Cash (HO2C) V3.0 DESADV Branching diagram

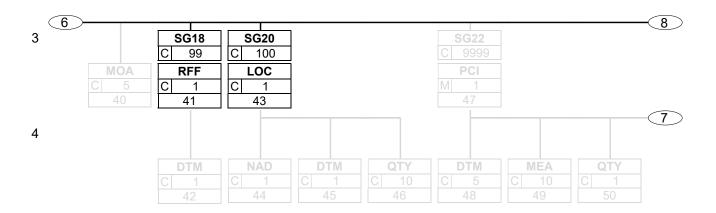


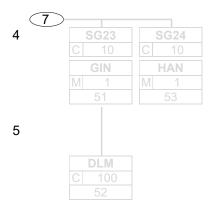


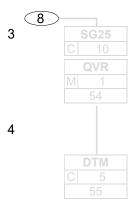


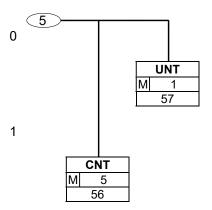














Harmonized Order to Cash (HO2C) V3.0 DESADV Message Implementation Guideline

Segm.#	Segm.	Composite DE	DE	DE name	MaxUs Belgilu	v Value	Meaning	Туре	Length

# **Introduction:**

# **About the Despatch Advice**

The Harmonised Order to Cash (HO2C) DESADV MIG enables a uniform implementation of the EDI despatch advice for all actors in the Belgian & Luxembourgian Fast Moving Consumer Goods and Food Service sectors.

The MIG is fully compliant to EANCOM 2002 but much more refined/precise.

HO2C is a **subset** (= "filter") of EANCOM 2002, so many segments, data elements and code qualifiers that exists in EANCOM 2002 can't be used in HO2C.

GS1 Belgilux recommends to use the DESADV in combination with the GS1 logistic label (containing the SSCC of the logistic unit).

This allows to match the 'physical flow of goods' (marked with SSCC) to the 'flow of information' (DESADV containing the SSCC), ensuring reliable track and tracing and faster reception processes.

The DESADV hierarchically describes the content per logistic unit (uniquely identified with SSCC).

Those logistic units are composed of a logistic carrier (uniquely identified with a GRAI) and trade units of articles (uniquely identified with GTINs).

Or, when applicable, the content per crate (uniquely identified by GRAI) per logistic unit (SSCC).

Although this hierarchical description is mandatory, suppliers who aren't able to describe logistic units (due the lack of functionality in the ERP/WMS system) can ask retailers an exception to use the non-hierarchical DESADV.

In that case only the number of logistic carriers and articles in the consignment need to be listed, without indication of which article is located on which carrier.

### **Abbreviations:**

- MIG = Message Implementation Guideline
- **DE** = Data Element
- **SG** = Segment Group

# Columns:

The following columns are present throughout the MIG:

- 1. Segm.# (Segment number):
- **2. Segm.** (Abbreviation segment name) :
- 3. (if present) Composite DE:
- **4. DE** (Data Element Number):

as in "full" EANCOM 2002 DESADV message

as in EDIFACT / EANCOM 2002 DESADV message

"

"

Segm.#	Segm.	Composite DE	DE	DE name	MaxUs	Belgilux	Value	Meaning	Туре	Length
5. DE n	ame :				"					ļ
6. Maxl	Jse :				"					
7. Belgi				ch <b>segment</b> and <b>DE</b> for the HO2C DESADV M	IIG.					

- Segment status: A segment is either 'M' (mandatory) or 'C' (conditional).
- \* Each mandatory segment has an explicit 'M' indicated in the Belgilux column. This implies that the segment always has to be mentioned.
- \* Conditional segments have 'C' in the Belgilux column, they are only to be used when the condition specified in the segment note below is met.
- DE status: A DE is either 'R' (required), 'D' (dependent), 'O' (optional) or 'N' (not used).
- \* Required (R) DEs/values have to be mentioned (provided the segment is used).
- \* Dependent (D) DEs/values have to be mentioned in case the dependency specified in the segment note below, is met.
- \* Optional (O) DEs/values may be mentioned if the sender wishes to do so, but may as well stay empty (= be skipped).
- \* Not used **(N)** DEs can either be used in EDIFACT but not in global EANCOM 2002, or are not retained in the scope of this national HO2C MIG. These DEs are in grey to stress their nonoccurrence and for improved user comfort.

The status of the DE is repeated for each predefined value/code qualifier (see 8). All code qualifiers that have to be mentioned (depending if the condition is met), need to be described in that DE by repeating the entire segment.

#### 8. Value:

- The DE either has a **predefined value** (from code list 'Data Elements & Code Sets directory EANCOM 2002 edition 2012')
- or a value filled out as <..> because it is different each time (e.g. dates, document number, ...). Similarly, all GS1 Identification Keys have already been filled in as <GTIN> or <GLN>.
- Note that the (predefined) values taken up in this MIG are considered to **cover all user requirements** for the Belgilux FMCG and Food Service sector.

  That is why, unlike EANCOM, this MIG does not take up the notions "open" and "restricted" code lists, since all relevant codes are already explicitly defined in the MIG.

9. DE type :	as in EDIFACT / EANCOM 2002 DESADV message
10. DE length :	compliant to EDIFACT / EANCOM 2002 DESADV, but in some cases more restricted

Segm.#	Segm.	Composite DE	DE	DE name	MaxUs	Belgilux	Value	Meaning	Туре	Length
Change	elog:									
V3	2019-0	06-01	- IMD (#3	3): corrected harvest year (scenario wine): changed status DE 7077 from R to D for comoved code C with same status from DE 70 changed status DE 1131 from D to N rewrite of the dependency notes related to t 3): added scenario fish traceability: changed status DE 7009 from N to D added code X59 to DE 1131 added code 400 to DE 3055 rewrite of the dependency notes related to t 3): added code 306 to DE 3227 for scenario s 38): added code 91E to DE 2005 for scenario f	081 to 7 hose D hose D ustaina	DE DE able fruit				
V2.0	2018-0	01-25		d url RTI list from https://www.gs1.nl/sites/defa ww.gs1.nl/sites/default/files/so_emballagecod						
v2.0	2017-0	04-01	- UNB mis - UNH (#' - BGM (#') - DTM (#') - DTM (#') - NAD (#') - TOD (#') - CPS (#2) - PAC (#2)	ed data-elements: added N in status and changesing MaxUs 1 added.  1): deleted DE 0110 and DE0 113 that don't exect execution in the status of	ist in E in line rom O O + deleus code 30. asse of dicated and 32 anged stoenden ite of send CW	EANCOM with basi to D. De eted super 203 from the de 207 from tatus DE ccy note.	2002. c EDIFACT pendent the erfluous con n R to D + cking. pendency N to D + ac 4055 from notes so the	syntax. e scenario code 17 or 11 has to be used. ntent in note. added dependency note.  notes of #9 NAD and the segment notes of dded dependency note. O to R. e condition when this segment has to be us n RTI of RTI list has corresponding packag	ed is clea	arer.

Segm.#	Segm.	Composite DE	DE	DE name	MaxUs Belgilux	Value	Meaning	Туре	Length
			- DTM (# - GIN (#3 - LIN (#3 - IMD (#3 - MEA (# - QTY (#3 - DTM (#3 - FTX (#3 - RFF (#4 - LOC (#4	changed status code 41G from 29): deleted segment. 30): deleted code BX DE 7405. 1): added missing status M to segradded missing dependency note 33): changed status DE 7081 and I	nent. to DE 7143. DE 1131 (C272) form NO to arify use case + changed starting and the starting arify use case + changed starting arify use cas	o D + adde ates codes note DE 2 es.	379 to DE 2380.		
v1.1 v1.0	2016-0 2015-0	8-01	- UNB DE - NAD (#	E 0026 Status changed from O to F E 0026 value added. 9) DE 3035 code value UC added (e DESADV).	·		d message. tination- to have the same approach in the	order	
v1.0	2014-0	01-01	Release - UNB an - For eac - For eac - BGM (#	43) recommendation specified to u of the harmonized O2C DESADV. In UNZ added. UNB DE 0026 value on segment, status specified. In DE, status of each code value specified to DE 1001 code value 35E delete to DE 1153 code values AWT, VN	Discrepancies in regards to es deleted. pecified. For every code valu d.	IDEAL DE	ESADV v1.3 (of 01/05/2012): tus 'D', requirement/condition specified.		

Segm.#	Segm.	Composite DE	DE	DE name	MaxUs	Belgilux	Value	Meaning	Туре	Length
			- RFF (## - DTM (# - NAD (## - TOD (#* - TOD (#* - PAC (## - PCI (## - PCI (## - PIA (## - PIA (## - PIA (## - DTM (## - DTM (## - DTM (## - TOT (## - LOC (## - PCI (## - PCI (##	7) recommendation specified in case no order in 8) added. 9) DE 3035 code values SH and UC deleted, result 14) added. 16) deleted. 23) DE 7065 several code values added. (14/2) DE 6411 code values LTR and MTR added. 7) DE 4233 code values IEAN and 34E deleted. 29) DE 2005 code value 36 deleted. 20) DE 7405 code values RTN and RTS replaced. 20) DE 7405 code values LTR and MTR added. 21) DE 7143 code values LTR and MTR added. 23) DE 6411 code values LTR and MTR added. 235) DE 6063 code value 59 added. Code value. 289) added. 290) added. 291) deleted. 292) DE 1153 code value AWT added. Code value. 293) DE 3227 code values 243 and 244 added. 294) deleted. 295) DTM (#48) and GIN (#51) deleted. 296) deleted.	ecomm 14: Co I. DE 6 I. Code v I. 192 d Code	er is availanendation ode value 6313 code respective values SA leleted. value 36	able.  FW and 0 e values A and BP a deleted.	cd.  CW deleted because not relevant anymore).  AF and TC deleted and DE 6411 code value  DB. Code value SRV deleted.  added. Code value PV not withheld.	-	

.#	Segm.	Composite DE	DE	DE name	MaxUs	Belgilux	Value	Meaning	Туре	Length
	UNB			Interchange header	1	M				
	UNB	S001		Syntax identifier		R				
	UNB	S001	0001	Syntax identifier		R	UNOC	= covers UNOA, UNOB (small characters) and certain foreign characters	A	1>4
	UNB	S001	0002	Syntax version number		R	3	= Syntax version 3	N	1
	UNB	S002		Interchange sender		R		- <b>,</b>		
	UNB	S002	0004	Sender identification		R	<gln></gln>	= sender GLN (Limited to 13 characters)	N	1>13
	UNB	S002	0007	Partner identification code qualifier		R	14	= GS1	AN	1>4
	UNB	S002	8000	Address for reverse routing		0			AN	1>14
	UNB	S003		Interchange recipient		R				
	UNB	S003	0010	Recipient identification		R	<gln></gln>	= recipient GLN (Limited to 13 characters)	N	1>13
	UNB	S003	0007	Partner identification code qualifier		R	14	= GS1	AN	1>4
	UNB	S003	0014	Routing address		0			AN	1>14
	UNB	S004		Date/time of preparation		R				
	UNB	S004	0017	Date of preparation		R	<>	date format YYMMDD	N	1>6
	UNB	S004	0019	Time of preparation		R	<>	time format HHMM	N	1>4
	UNB		0020	Interchange control reference		R	<>	Unique reference number generated through the sender to identify the interchange	AN	1>14
	UNB	S005		Recipient's reference password		0		-		
	UNB	S005	0022	Recipient's reference/password		0			AN	1>14
	UNB	S005		Recipient's reference/password qualifier		0			AN	1>2
	UNB		0026	Application reference		R	BELU_V3	= Harmonized Order-to-Cash version 3	AN	1>14
	UNB		0029	Processing priority code		Ν			Α	1
	UNB		0031	Acknowledgment request		Ν			N	1
	UNB		0032	Communications agreement ID		Ν			AN	1>35
	UNB		0035	Test indicator		D	1	Interchange is a test	N	1

Segm.#	Segm.	Composite DE	DE	DE name	MaxUs Belgilux	Value	Meaning	Туре	Length
Segm.#	Segm.	Composite DE	DE	DE name	Maxus Beigilux			туре	Le

This segment (together with UNZ) is used to envelope the interchange, as well as to identify both the party to whom the interchange is sent and the party who has sent the interchange. The principle of the UNB segment is the same as a physical envelope which contains one or more letters, and which details both the address where delivery is to take place and the address from where the envelope comes.

#### Dependency notes:

DE0035: only use this DE with code 1 when the message is in test. For messages in production, DE 0035 is not used.

Segm.#	Segm.	Composite DE	DE	DE name	MaxUs	Belgilux	Value	Meaning	Туре	Length
1	UNH			Message header	1	M				
	(UNH-	UNT)			(9999	99)				
	UNH		0062	Message reference number		R	<>		AN	1>14
	UNH	S009		Message identifier		R				
	UNH	S009	0065	Message type		R	<b>DESADV</b>	= Despatch Advice message	AN	1>6
	UNH	S009	0052	Message version number		R	D	= Draft version/UN/EDIFACT directory	AN	1>3
	UNH	S009	0054	Message release number		R	01B	= Release 2001-B	AN	1>3
	UNH	S009	0051	Controlling agency		R	UN	= UN/CEFACT	AN	1>2
	UNH	S009	0057	Association assigned code		R	EAN007	= GS1 version control number	AN	1>6
	UNH		0068	Common access reference		Ν			AN	1>35
	UNH	S010		Status of the transfer		N				
	UNH	S010	0070	Sequence of transfers		Ν			N	1>2
	UNH	S010	0073	First and last transfer		N			А	1>1

This segment is used to head, identify and specify a message.

### Segment notes:

The use of this segment is mandatory.

DEs 0065, 0052, 0054, and 0051: Indicate that the message is an UNSM Despatch Advice based on the D.01B directory under the control of the United Nations.

gm.#	Segm.	Composite DE	DE	DE name	MaxUs	Belgilux	Value	Meaning	Туре	Length
2	BGM			Beginning of message	1	M				
	DGIVI			beginning of message	<u> </u>	IVI				
	BGM	C002		Document/message name		R				
	BGM	C002		Document name code		D	351	= Despatch advice	AN	1>3
						D	YA6	= Pre-packed cross docking despatch		
								advice		
	BGM	C002	1131	Code list identification code		N			AN	1>17
	BGM	C002	3055	Code list responsible agency code		D	9	= GS1	AN	1>3
	BGM	C002	1000	Document name		N			AN	1>35
	BGM	C106		Document/message identification		R				
	BGM	C106	1004	Document identifier		R	<>		AN	1>35
	BGM	C106	1056	Version identifier		N			AN	1>9
	BGM	C106	1060	Revision identifier		Ν			AN	1>6
	BGM		1225	Message function code		R	9	= Original	AN	1>3
	BGM		4343	Response type code		N			AN	1>3

This segment is used to indicate the type and function of the message and to transmit the identifying number.

# Segment notes:

The use of this segment is mandatory.

- DE 1004: Although the document number may have up to 35 characters according to EANCOM recommendations, the best practice is to restrict it to 14 characters.
- The best practice is to mention the same document number as the one on the paper delivery note.
- All references other than the document number (in DE 1004) are to be put in the RFF segment (#7).

# Dependency notes:

- DE 1001: Always indicate it concerns a **despatch advice** (BGM+351), except in case of cross docking (only 1 ultimate destination) or transshipment ('n' ultimate destinations). In these cases you mention #2 BGM+YA6, together with #43 LOC+7 for transshipment or #9 NAD+UC for cross docking.
- DE 3055: Since document name code YA6 isn't an EDIFACT code, but a temporary GS1 code, DE 3055 should contain value 9.

Segm.#	Segm.	Composite DE	DE	DE name	MaxUs	Belgilux	Value	Meaning	Туре	Length
3	DTM			Date/time/period	10	M				
	DTM	C507		Date/time/period		R				
	DTM	C507	2005	Date or time or period function code qualifier		R R D D	2 17	<ul> <li>Document/message date/time</li> <li>Requested delivery date/time</li> <li>Estimated delivery date/time</li> <li>Despatch date and/or time</li> </ul>	AN	1>3
	DTM	C507	2380	Date or time or period value		R	<>		AN	1>24
	DTM	C507	2379	Date or time or period format code		D D		= CCYYMMDDHHMM = CCYYMMDDHHMMCCYYMMDDHHMM	AN	1>3

This segment is used to specify the date of the Despatch Advice or any dates related to the delivery of goods.

# Dependency notes:

- DE 2005:
- \* Always mention the document message date (DTM+137) and the requested delivery date (DTM+2).
- \* Furthermore, the estimated delivery date (DTM+17) is always expected, except in case of backhauling.
- \* In case of **backhauling** (meaning "the buyer picks up the goods"), the supplier may optionally mention 'the date on which the goods are expected to be shipped' (DTM+11).

Note however that a collection date should be arranged beforehand. Under no circumstance should the DESADV be used as a way to agree a pickup date.

- DE 2380: In case no detailed time information is available, fill in 0000 for the hour and minutes (HHMM).
- DE 2379: code 719 only can be optionally used for DESADVs that are linked to a home delivery order and only in DTM+2 and DTM+17 segments.

  DTM+2:CCYYMMDDHHMMCCYYMMDDHHMM:719' can be used when the end consumer is able to select a time slot on the website of the retailer.

  (for instance morning CCYYMMDD0800CCYYMMDD1200, afternoon CCYYMMDD1200CCYYMMDD1600 or evening CCYYMMDD1600CCYYMMDD2000)

  DTM+17:CCYYMMDDHHMMCCYYMMDDHHMM:719' can be useful when there is no "track & trace" solution that allows the retailer to be informed when the goods will be delivered to its client.

In all other cases code 203 should be used.

Segm.#	Segm.	Composite DE	DE	DE name	MaxUs	Belgilux	Value	Meaning	Туре	Length
SG1	RFF-	DTM			10					
	RFF			Reference		M				
	RFF	C506		Reference		R				
	RFF	C506	1153	Reference code qualifier		R D D O	AWT VN	<ul> <li>Order number (buyer)</li> <li>Administrative Reference Code</li> <li>Order number (supplier)</li> <li>Consignee's shipment reference number (reservation number dock scheduling)</li> </ul>	AN	1>3
	RFF	C506	1154	Reference identifier		R	<>		AN	1>70
	RFF	C506	1156	Document line identifier		Ν			AN	1>6
	RFF	C506	4000	Reference version identifier		Ν			AN	1>35
	RFF	C506	1060	Revision identifier		N			AN	1>6

This segment is used to provide references that apply to the whole transaction.

# Segment notes:

- Identification of the 'order number' (ON) is ALWAYS required. In case no 'order number' is available, mention RFF+ON:NA' (NA meaning 'Not applicable').
- In case **several** orders are consolidated in one shipment (n ORDERS <> n DESADV), each order generates one despatch advice.
- If both 'order number' (ON) and 'delivery schedule number' (AAO) are mentioned in the DESADV, they should be mentioned in separate segment lines.

# Dependency notes:

- In case of **VMI**, the DESADV should also mention the number of the Order Proposal (RFF+**VN**).
- In case of **excise goods**, the 'Administrative Reference Code' **(AWT)** may be identified. If AWT is mentioned on both header and line level, then RFF+AWT on line level (#41) precedes the Administrative Reference Code on header level.

Segm.#	Segm.	Composite DE	DE	DE name	MaxUs	Belgilux	Value	Meaning	Туре	Length
SG1	RFF-	DTM			10					
	DTM			Date/time/period	1	С				
	DTM	C507		Date/time/period		R				
	DTM	C507	2005	Date or time or period function code qualifier		R	171	= Reference date/time	AN	1>3
	DTM	C507	2380	Date or time or period value		R	<>		AN	1>12
	DTM	C507	2379	Date or time or period format code		R	203	= CCYYMMDDHHMM	AN	1>3

This segment is used to specify dates relating to the references given in the previous RFF segment.

### Segment notes:

- Only use this segment in case there is **no referring order number** available (RFF+ON:NA'). In that case, try to mention any other details about the order e.g. its date.

# Dependency notes:

- DE 2380: In case no detailed time information is available, fill in 0000 for the hour and minutes (HHMM).

n.#	Segm.	Composite DE	DE	DE name	MaxUs	Belgilux	Value	Meaning	Туре	Length
2	NAD				99					
	NAD			Name and address		M				
	NAD		3035	Party function code qualifier		R R R D O	DP = I sh SF = 5 DEQ = 5 sh	Buyer Supplier Delivery party (party to which goods ould be delivered) Ship from Shipper (party responsible for the ipment of goods) Ultimate consignee	AN	1>3
	NAD	C082		Party identification details		R	UC	<b>3</b>		
	NAD	C082	3039	Party identifier		R	<gln></gln>		AN	1>13
	NAD	C082		Code list identification code		N	-		AN	1>17
	NAD	C082		Code list responsible agency code		R	9 = 0	GS1	AN	1>3
	NAD	C058		Name and address		Ν				
	NAD	C058	3124	Name and address description		Ν			AN	1>35
	NAD	C058	3124	Name and address description		Ν			AN	1>35
	NAD	C058	3124	Name and address description		Ν			AN	1>35
	NAD	C058	3124	Name and address description		Ν			AN	1>35
	NAD	C058	3124	Name and address description		Ν			AN	1>35
	NAD	C080		Party name		D				
	NAD	C080	3036	Party name		D			AN	1>35
	NAD	C080	3036	Party name		Ν			AN	1>35
	NAD	C080		Party name		Ν			AN	1>35
	NAD	C080	3036	Party name		Ν			AN	1>35
	NAD	C080		Party name		Ν			AN	1>35
	NAD	C080	3045	Party name format code		N			AN	1>3
	NAD	C059		Street		D				
	NAD	C059	3042	Street and number or post office box identifier		D			AN	1>35
	NAD	C059	3042	Street and number or post office box identifier		Ν			AN	1>35
	NAD	C059	3042	Street and number or post office box identifier		N			AN	1>35
	NAD	C059	3042	Street and number or post office box identifier	,	N			AN	1>35

**☎** : +32 (0)2 229 18 88 ■ : fmcg-foodservice@gs1belu.org

Segm.#	Segm.	Composite DE	DE	DE name	MaxUs	Belgilux	Value	Meaning	Туре	Length
	NAD		3164	City name		D			AN	1>35
	NAD	C819		Country sub-entity details		Ν				
	NAD	C819		Country sub-entity name code		N			AN	1>9
	NAD	C819		Code list identification code		N			AN	1>17
	NAD	C819	3055	Code list responsible agency code		N			AN	1>3
	NAD	C819		Country sub-entity name		N			AN	1>70
	NAD		-	Postal identification code		D			AN	1>17
	NAD			Country name code		D			AN	1>3

This segment is used to identify the trading partners involved in the Despatch Advice message.

#### Segment notes:

The DESADV is restricted to "1 delivery address only".

The GLN in NAD+DP is to be considered as the address where the goods will be delivered.

In case of direct shop delivery this is the GLN of the store. In case of cross docking or transshipment, it is the GLN of a DC.

In this last case, the GLN of the store for which the goods are ultimately intended must be mentioned:

\* for cross docking: NAD+UC

In case of home delivery the segments NAD+DP and NAD+UC are used to flag a specific subscenario:

	NAD+DP	NAD+UC
delivery address = invoice address end consumer	Dummy GLN	Dummy GLN
	000000000000	000000000000
	No address in plain text	Address in plain text
2) delivery address ≠ invoice address end consumer (can be relative or work)	Dummy GLN	Dummy GLN
	000000000000	000000000000
	Address in plain text	Address in plain text
3) delivery address is a shop	Real GLN shop or DC	Dummy GLN
		000000000000
	No address in plain text	No address in plain text

<sup>\*</sup> for transshipment: #43 LOC+7 segment that follows each #31 LIN segment

Segm.# Seg	. Composite DE	DE	DE name	MaxUs Belgilux	Value	Meaning	Туре	Length
------------	----------------	----	---------	----------------	-------	---------	------	--------

#### Dependency notes:

- DE 3035:
- \* Code values "SU" (supplier) and "DP" (destination party) of goods and services are always mandatory, even if the GLN of the buyer and the delivery party are the same. Also, in case of home delivery NAD+DP will be used. When the end consumer needs to pick up the goods in a shop, the GLN of the shop will be used in DE 3039. When the goods will be delivered at home, at the house of a relative or at the workplace, the dummy GLN 000000000000 will be used in DE 3039.
- \* Code value "SF" (ship from) shoulde be used in 2 cases:
- 1) In case of a **platform order** when the goods are shipped from the site of the logistic service provider. In that case, the GLN of the logistic service provider is to be specified in NAD+SF.
- 2) In case of **backhauling** when the buyer picks up the goods, the GLN of the pickup address is to be specified in NAD+SF.

  Optionally, the supplier may add the explicit mention that 'the buyer picks up the goods' via #14 TOD+4 (=collected by customer) and 'the date on which the goods are expected to be shipped' via #3 DTM+11, despatch date.

  Note that a collection date should be arranged beforehand. Under no circumstance should the DESADV be used as a way to agree a pickup date.
- \* Code value "**UC**" (ultimate consignee) shoulde be used in 2 cases:
- 1) in case of cross docking; to specify '1' ultimate destination. When there are 'n' ultimate destinations however (also called 'transshipment'), use #43 LOC.
- 2) in case of home delivery: to specify that the ultimate consignee is an end consumer. This is indicated with the dummy GLN 000000000000 in DE 3039.
- DE 3036, 3042, 3164, 3251 and 3207: this DE can only be used in:
- \* NAD+DP: in case of home delivery if the delivery address is not the same as the invoice address of the end consumer, these DEs should be used to specify the alternative delivery address. This can be the address of a relative or the company where the end consumer works. The DEs shouldn't be used when the end consumer wants the goods to be delivered in a store. Since that store has a real GLN and the address is exchanged via master data.
- \* NAD+UC: in case of home delivery order this DEs should be used to specify the address of the end consumer, except in the case he chooses that the goods should be delivered in a shop.

Segm.#	Segm.	Composite DE	DE	DE name	MaxUs	Belgilux	Value	Meaning	Туре	Length
SG5	TOD				10					
14	TOD			Terms of delivery or transport	1	С				
	TOD		4055	Delivery or transport terms function code		R	4	= Collected by customer	AN	1>3
	TOD		4215	Transport charges payment method code		Ν		·	AN	1>3
	TOD	C100		Terms of delivery or transport		Ν				
	TOD	C100	4053	Delivery or transport terms description code		N			AN	1>3
	TOD	C100		Code list identification code		N			AN	1>17
	TOD	C100	3055	Code list responsible agency code		N			AN	1>3
	TOD	C100		Delivery or transport terms description		N			AN	1>70
	TOD	C100		Delivery or transport terms description		Ν			AN	1>70

This segment is used to specify the terms of delivery for the despatch advice.

### Segment notes:

In case of backhauling (meaning 'the buyer picks up the goods'), the GLN of the pickup address is to be specified in #9 NAD+SF (ship from).

**Optionally,** the supplier may add the explicit mention that 'the buyer picks up the goods' (via #14 TOD+4)

and 'the date on which the goods are expected to be shipped' (via #3 DTM+11, despatch date).

Note that a collection date should be arranged beforehand. Under no circumstance should the DESADV be used as a way to agree a pickup date.

Segm.#	Segm. Composite DE	DE	DE name	MaxUs	Belgilux	Value	Meaning	Туре	Length
	CPS-SG11-SG1	7		9999					
22	CPS		Consignment packing sequence	1	M				
	CPS	7164	Hierarchical structure level identifier		R	<>	Sequence (1, 2, 3, 4)	AN	1>35
	CPS	7166	Hierarchical structure parent identifier		D	<>	Packing level - refers to the sequence n° of the packing being described.	AN	1>35
	CPS	7075	Packaging level code		С	4	No packaging hierarchy	AN	1>3

This segment is used to identify the sequence and hierarchy in which packing of the consignment occurs.

### Segment notes:

- This segment allows to illustrate how the consignment is (hierarchically) structured. Based on the illustration below, the DESADV can thus specify that
- (1) the truck is loaded with 4 logistic carriers.
- (2) of which the first logistic carrier is a standard pallet with dimensions 80 x 120 cm of which the specific type (like CHEP, EPAL, ...) is identified by nGRAI X it carries 40 cartons that are trade units whose GTIN is mentioned in the corresponding LIN segment,
- (3) the second packing is a standard pallet with dimensions 80 x 120 cm of which the specific type is identified by nGRAI X
- (4) carrying 14 crates of which the specific type is identified by nGRAI Y, which contain in total 28 units of the GTIN mentioned in the LIN segment.
- (5) the third packing is a standard pallet with dimensions 80 x 120 cm of which the specific type is identified by nGRAI X carrying 40 cartons,
- (6) and so is the fourth packing.

Segm.#	Segm. Composite DE	DE DE name	MaxUs Belgilux	Value	Meaning	Туре	Length
	OV extract example						
(1)	CPS+1' PAC+4'	General/entire consignment There are 4 (loaded) logistic carriers		-	CPS+1		
(2)	CPS+2+1' PAC+1++201'	The first packing (pallet level) will be It concerns a standard pallet with dependent of the pallet composition of the pallet composition.	e described imensions 80 X 120 cm n (SSCC, nGRAI and content)	CPS	S+2+1 CPS+3+1 CPS+5+1 CPS+6+1		
(3)	CPS+3+1' PAC+1++201'	The next packing (still on pallet level It concerns a standard pallet 80x12 Description of its SSCC and nGRA	20 cm		CPS-43	48	-
(4)	CPS+4+ <u>3'</u> PAC+14++C	The packing within the pa R' It concerns 14 crates	llet (crate level) will be described and the content of the crates		0		
(5) (6)	CPS+ <b>5</b> +1' CPS+ <b>6</b> +1'	·					

- **DE 7166** defines the packing level (e.g. pallet or crate level). It allows to establish the hierarchical relationships in a top-down structure. The first CPS segment however (CPS+1') does not indicate a packing level because it refers to the general/entire consignment.
- When to add a CPS segment? Only **relevant** if the packing needs to be distinguished from one another, e.g. because it's identified by SSCC, or because the pallet type/ crate type is to be identified for RTI management (because it's charged with a deposit or it has to return).
- Only reusable packaging should be described. Disposable packaging like cardboard pallet boxes or outer carton cases shouldn't be described. For more examples, see the annex 'DESADV examples'.

#### Dependency notes:

- DE 7166: each CPS segment should be linked to a preceding CPS segment, except for CPS+1
- DE 7075: this DE with code 4 can only be used when a supplier gets the permission to send a non-hierarchical description of a consignment.

  CPS+1++4' means that only the number of logistic carriers and articles in the consignment are described, without indication which article is located on which logistic carrier. In other words: no logistic units should be described. (For an example, check the annex 'DESADV examples')

egm.#	Segm.	Composite DE DI	E	DE name Ma	xUs	Belgilux	Value	Meaning	Туре	Length
		-SG11-SG17 -MEA-SG13			999					
	PAC			Package	1	M				
	PAC		7224	Package quantity		R	<>	To specify the number of packages	N	1>8
	PAC	C531		Packaging details		N				
	PAC	C531	7075	Packaging level code		N			AN	1>3
	PAC	C531	7233	Packaging related description code		N			AN	1>3
	PAC	C531	7073	Packaging terms and conditions code		N			AN	1>3
	PAC	C202		Package type		D				
	PAC	C202	7065	Package type description code		R	<rti list=""></rti>	Select the corresponding package type description code from the RTI list	AN	1>17
	PAC	C202	1131	Code list identification code		N		•	AN	1>17
	PAC	C202	3055	Code list responsible agency code		N			AN	1>3
	PAC	C202		Type of packages		N			AN	1>35
	PAC	C402		Package type identification		N				
	PAC	C402	7077	Description format code		N			AN	1>3
	PAC	C402	7064	Type of packages		N			AN	1>35
	PAC	C402	7143	Item type identification code		N			AN	1>3
	PAC	C402	7064	Type of packages		N			AN	1>35
	PAC	C402	7143	Item type identification code		N			AN	1>3
	PAC	C532		Returnable package details		N				
	PAC	C532	8395	Returnable package freight payment responsibility	ty c	N			AN	1>3
	PAC	C532		Returnable package load contents code	_	N			AN	1>3

Segm.#	Segm.	Composite DE	DE	DE name	MaxUs Belgilux	Value	Meaning	Туре	Length
--------	-------	--------------	----	---------	----------------	-------	---------	------	--------

This segment is used to identify the total number of packages per hierarchical level (identified in the CPS segment (#22)) in the shipment. The contents of each package is subsequently described in the following LIN segment (#31).

#### Segment notes:

- Each CPS-segment which indicates the level of the packaging within the entire consigment, should be followed by a PAC-segment that describes the number and the type of packaging.
- Difference between "package type description codes" and "GRAIs" used to indentify logistic carriers/RTIs:
  - \* **Package types descriptions** are considered to be generic and identify a class of logistic carriers.

    One package type description code can refer to several logistic carriers that have the same specifications (like dimensions).

    This package type description needs to be described via this segment #23 PAC.
  - \* **GRAIs** are considered to identify specific logistic carriers/RTI (like a GTIN identifies a specific trade unit of a good). It means that the logistic carrier has a kind of "product name" and is owned by specific party. GRAI can be described using #27 PCI+41G' and #30 GIN+DA+<nGRAI>'.
- Both package type description codes and GRAIs should be mentioned in the DESADV.
- The RTI list can be downloaded over here: https://www.gs1.nl/sites/default/files/so\_emballagecodes\_gs1beneluxrtilist.xlsx
- Only reusable packaging should be described. Disposable package like a carton box on a pallet (that is thrown away once the good are put on the shelves) should not be described.
- For self-assembled trolleys (TRE) that can only be identified by (the nGRAI of) its composing parts (e.g. wheels, shelves), check the annex 'DESADV examples'.

### Dependency notes:

#### DE7065:

- this data element should always be used, except when the PAC-segment is preceded by a CPS+1-segment, since one consignment can contain several types of packaging.
- For plastic crates, the best practice is to mention CR (crates) instead of BX (boxes).

gm.#	Segm.	Composite DE	DE	DE name	MaxUs	Belgilux	Value	Meaning	Туре	Length
		SG11-SG1			9999					
		-MEA-SG13	}		9999					
24	MEA			Measurements	10	С				
	MEA		6311	Measurement purpose code qualifier		R	PD :	= Physical dimensions	AN	1>3
	MEA	C502		Measurement details		R		•		
	MEA	C502	6313	Measured attribute code		D		= Total net weight (Total weight of goods excluding packing)	AN	1>3
						О		<ul> <li>Tare weight (Weight excluding goods and loose accessories)</li> </ul>		
	MEA	C502	6321	Measurement significance code		Ν		·	AN	1>3
	MEA	C502		Non-discrete measurement name code		Ν			AN	1>17
	MEA	C502	6154	Non-discrete measurement name		Ν			AN	1>70
	MEA	C174		Value/range		R				
	MEA	C174	6411	Measurement unit code		D	KGM	= Kilogram	AN	1>3
						D	LTR	= Liter		
						D	MTR	= Meter		
	MEA	C174	6314	Measurement value		R	<>	Max 3 digits after the decimal point.	AN	1>18
	MEA	C174	6162	Range minimum value		N		·	N	1>18
	MEA	C174	6152	Range maximum value		Ν			N	1>18
	MEA	C174	6432	Significant digits quantity		N			N	1>2
	MEA		7383	Surface or layer code		N			AN	1>3

This segment is used to provide measurements relevant to the packaging unit and level described in the PAC segment.

### Segment notes:

- When indication of weight is relevant, the total **net weight** (AAC) is required on line level (#34 MEA), and **optional** at logistic unit level (#24 MEA). If weight is mentioned on both levels, the net weight on line level (#34) precedes the net weight on logistic unit level (#24).
- The weight should be mentioned per logistic unit and can optionally be mentioned for the entire consignement.

# Dependency notes:

- DE 6313: Only mention '**tare weight'** (**T**) in case of a '<u>wooden</u> pallet carrying variable weight products' and provided it's **bilaterally agreed beforehand**.

At goods reception, when the logistic unit is weighed, the retailer may need to know the tare weight to deduct from the gross weight, in order to verify the net weight.

Segm.#	Segm.	Composite DE	DE	DE name	MaxUs	Belgilux	Value	Meaning	Туре	Length
SG11	CPS-SG11-SG17 PAC-MEA-SG13 PCI-SG15			Ş	9999 9999 1000	)				
27	PCI			Package identification	1	С				
	PCI		4233	Marking instructions code		D R D	41G	= Marked with SSCC = Marked with GS1 GRAI = Buyer's instructions (only for bulk meat)	AN	1>3
	PCI	C210		Marks & labels		D				
	PCI	C210	7102	Shipping marks description		D	<>	(E.g. For bulk meat: 1A, 1B, 1C, 1D, 2A,)	) AN	1>35
	PCI	C210	7102	Shipping marks description		N			AN	1>35
	PCI	C210	7102	Shipping marks description		Ν			AN	1>35
	PCI	C210	7102	Shipping marks description		N			AN	1>35
	PCI	C210		Shipping marks description		N			AN	1>35
	PCI	C210		Shipping marks description		N			AN	1>35
	PCI	C210		Shipping marks description		N			AN	1>35
	PCI	C210	7102	Shipping marks description		N			AN	1>35
	PCI	C210	7102	Shipping marks description		N			AN	1>35
	PCI	C210	7102	Shipping marks description		N			AN	1>35
	PCI		8275	Container or package contents indicator code	)	N			AN	1>3
	PCI	C827		Type of marking		N				
	PCI	C827	7511	Marking type code		N			AN	1>3
	PCI	C827	1131	Code list identification code		N			AN	1>17
	PCI	C827	3055	Code list responsible agency code		Ν			AN	1>3

This segment is used to provide markings and labels information relevant to the packaging unit and level identified in the PAC segment (#23).

Segm.# Segm. Composite DE DE DE name MaxUs Belgilux Value Meaning Type	gm.# S				Meaning	Туре	Length
------------------------------------------------------------------------	--------	--	--	--	---------	------	--------

#### Segment notes:

- This segment should be used in combination with #30 GIN to describe:
- \* logistic units that are uniquely identified by a SSCC
- \* logistic carriers/RTIs that are uniquely identified by a GRAI

It can also be used for a specific business case for bulk meat.

- Logistic units are the combination of the logistic carriers that are indicated on the highest level of the consignment (PAC segment that follows after CPS+1) that actually touch the ground and are manipulated by spikes and pallet trucks + the articles that are stacked on it.

Hence there should be a PCI+33E segment that mentions the SSCC after every PAC segment that comes in its turn after a CPS segment with

"hierarchical structure parent identifier" 1. (for instance CPS+2+1, CPS+4+1, ...)

- In case of **RTI management**, identify the (type of) asset (e.g. pallet / crate / other) with a nGRAI (for the type of asset) or sGRAI (for serialized RTI): see 'DESADV examples' for more information.
- This segment isn't used in case of a non-hierarchical description of a consignment (indicated with CPS+1++4')

#### Dependency notes:

- DE 4233:
- \* Code 33E: should be used in each PCI segment that follows a PAC segment that describes a logistic unit.
- \* Code 16: only use for the specific business case (described below) and provided it's bilaterally agreed beforehand.

  This is for meat suppliers who deliver 'bulk meat that doesn't fit in/on 1 asset (/logistic carrier/RTI e.g. crate) but that has to stay together (when delivered to the stores).

  PCI+16 assigns an **additional identifier** to each serialized crate, which implies that certain crates are <u>connected</u> to one another (PCI+16+<u>1</u>A; PCI+16+<u>1</u>B;...).

  For more information, see 'DESADV examples'.
- DE 7102: only used when DE 4233 contains code 16.

Segm.#	Segm.	Composite DE DE		DE name	MaxUs	Belgilux	Value	Meaning	Туре	Length
SG11 SG13 SG15	PAC PCI- GIN	-SG11-SG17 -MEA-SG13 SG15			9999 9999 1000 99	) )				
30	GIN			Goods identity number	1	С				
	GIN		7405	Object identification code qualifier		D D	DA	= Serial shipping container code = GS1 Global Returnable Asset identifier, without serial number (for nGRAI) = GS1 Global Returnable Asset identifier, with serial number (for sGRAI)	AN	1>3
	GIN	C208		Identity number range		R		,		
	GIN	C208	7402	Object identifier		R	<>		AN	1>35
	GIN	C208	7402	Object identifier		Ν			AN	1>35
	GIN	C208		Identity number range		N				
	GIN	C208	7402	Object identifier		N			AN	1>35
	GIN	C208	7402	Object identifier		N			AN	1>35
	GIN	C208		Identity number range		N				
	GIN	C208	7402	Object identifier		N			AN	1>35
	GIN	C208		Object identifier		N			AN	1>35
	GIN	C208		Identity number range		N				
	GIN	C208		Object identifier		N			AN	1>35
	GIN	C208	7402	Object identifier		Ν			AN	1>35
	GIN	C208		Identity number range		N				
	GIN	C208	7402	Object identifier		N			AN	1>35
	GIN	C208	7402	Object identifier		Ν			AN	1>35

This segment is used to provide identification numbers relevant to the packaging unit and level identified in the PAC segment (#23).

Segm.# Segm. Composite DE DE name MaxUs Belgilux Value Meaning Type Length	Segm.#	Segm.	Composite DE DE	DE name	MaxUs	Belgilux			Туре	Length
----------------------------------------------------------------------------	--------	-------	-----------------	---------	-------	----------	--	--	------	--------

#### Segment notes:

- Each #27 PCI segment that indicates that a logistic unit or a logistic carrier/RTI is identified by a SSCC or a GRAI respectively, should be followed by a GIN segment that contains that identifier.

- If the segment is used to mention a nGRAI, select the GRAI from the RTI list.

The list can be downloaded over here: https://www.gs1.nl/sites/default/files/so\_emballagecodes\_gs1beneluxrtilist.xlsx

- This segment isn't used in case of a non-hierarchical description of a consignment (indicated with CPS+1++4')

#### Dependency notes:

- DE 7405: The different code values are univocally linked with DE 4233 of the PCI segment (#27) as follows:

<u>marked with</u>: <u>PCI</u> (#27) <u>GIN</u> (#30): - GRAI: 41G DA or DB

- SSCC: 33E BJ

Segm.#	Segm.	Composite DE	DE	DE name	MaxUs	Belgilux	Value	Meaning	Туре	Length
SC10	CDS	-SG11-SG1	7		9999					
				DTM FTV CC40 CC20	9999					
		PIA-IIVID-IVIE	:A-QIY-	DTM-FTX-SG18-SG20						
31	LIN			Line item	1	M				
	LIN		1082	Line item identifier		R	<>		AN	1>6
	LIN			Action request/notification description code		N			AN	1>3
	LIN	C212		Item number identification		R				
	LIN	C212	7140	Item identifier		D	<gtin></gtin>		AN	1>14
	LIN	C212	7143	Item type identification code		D	SRV = Glob	oal trade item number	AN	1>3
	LIN	C212	1131	Code list identification code		Ν			AN	1>17
	LIN	C212	3055	Code list responsible agency code		Ν			AN	1>3
	LIN	C829		Sub-line information		Ν				
	LIN	C829	5495	Sub-line indicator code		Ν			AN	1>3
	LIN	C829	1082	Line item identifier		N			AN	1>6
	LIN		1222	Configuration level number		Ν			N	1>2
	LIN		7083	Configuration operation code		N			AN	1>3

This segment is used to identify the line item being despatched.

#### Segment notes:

- Ideally, the LIN segment specifies the 'GTIN of the **trade item'** (e.g. a box, carton, pallet or any other unit which is commercially agreed to be ordered and invoiced). Furthermore, the best practice is to take over the GTIN from the ORDERS message (for direct matching).
- In case of 'goods in consignment', there is no specific/additional indication.
   (= goods that are delivered into stock with agreement on payment when goods are sold out of this stock).

#### Dependency notes:

- DE 7140: The LIN segment **always** expects a GTIN (Global Trade Item Number), except in the case of deliberately delivering empty RTI.

  In the latter case, only LIN+<line item identifier>' is mentioned. Such a LIN segment can only be used after the CPS+1 segment and the accompanying PAC segment.

  For more details, see the annex 'DESADV examples'.
- DE 7143: if DE 7140 is used and thus contains a GTIN, value SRV has to be metioned. If DE 7140 isn't used, this DE 7143 isn't used either.

Segm.#	Segm. Comp	osite DE DE	DE name	MaxUs	Belgilux	Value	Meaning	Туре	Length
<b>SG10</b>	CPS-SG1	1-SG17		9999					
SG17	LIN-PIA-IN	ID-MEA-QTY	-DTM-FTX-SG18-SG20	9999					
32	PIA		Additional product id	10	С		Empty RTI		

For easier reading, the PIA segment is split up in separate pages to indicate the working method for 'empty RTI' (here). Batch number and Ear-tag number can be found on the next page.

PIA		4347	Product identifier code qualifier	R	5 = Product identification	AN	1>3
PIA	C212		Item number identification	R			
PIA	C212	7140	Item identifier	R	<ngrai></ngrai>	AN	1>35
PIA	C212	7143	Item type identification code	R	<b>SUE</b> = GS1 Global Returnable Asset Identifier, non-serialized	AN	1>3
PIA	C212	1131	Code list identification code	N		AN	1>17
PIA	C212	3055	Code list responsible agency code	N		AN	1>3
PIA	C212		Item number identification	N			
PIA	C212	7140	Item identifier	N		AN	1>35
PIA	C212	7143	Item type identification code	N		AN	1>3
PIA	C212	1131	Code list identification code	N		AN	1>17
PIA	C212	3055	Code list responsible agency code	N		AN	1>3
PIA	C212		Item number identification	N			
PIA	C212	7140	Item identifier	N		AN	1>35
PIA	C212	7143	Item type identification code	N		AN	1>3
PIA	C212	1131	Code list identification code	N		AN	1>17
PIA	C212	3055	Code list responsible agency code	N		AN	1>3
PIA	C212		Item number identification	N			
PIA	C212	7140	Item identifier	N		AN	1>35
PIA	C212	7143	Item type identification code	N		AN	1>3
PIA	C212		Code list identification code	N		AN	1>17
PIA	C212	3055	Code list responsible agency code	N		AN	1>3

This segment is used to provide additional identification for the current line item.

Segm.#	Segm.	Composite DE	DE	DE name	MaxUs Belgilux	Value	Meaning	Туре	Length		
Segmer	nt notes:										
- This se	This segment line (PIA+5+ <ngrai>:SUE') is used to indicate <b>empty RTI</b> (e.g. stabilization crates).</ngrai>										
- The de	The details of this working method can be found in the annex 'DESADV examples'.										

Segm.#	Segm.	Composite DE	DE	DE name	MaxUs	Belgilux	Value	Meaning	Туре	Length
SC40	CDS	CC44 CC4:	7		9999					
		SG11-SG17 PIA-IMD-ME		DTM-FTX-SG18-SG20	9998					
	PIA			Additional product id		С				
For easi	ier read	ing, the PIA se	egment is	split up in separate pages. This page	indicates the w	orking me	thod for E	Batch number and Ear-tag number.		

PIA		4347	Product identifier code qualifier	R	1 = Additional identification	AN	1>3
PIA	C212		Item number identification	R			
PIA	C212	7140	Item identifier	R	<>	AN	1>35
PIA	C212	7143	Item type identification code	D D O	<ul> <li>NB = Batch number</li> <li>X2 = Ear-tag number (= Sanitel number)</li> <li>SA = Supplier's article number</li> <li>BP = Buyer's part number</li> </ul>	AN	1>3
PIA	C212	1131	Code list identification code	N		AN	1>17
PIA	C212	3055	Code list responsible agency code	N		AN	1>3
PIA	C212		Item number identification	N			
PIA	C212	7140	Item identifier	N		AN	1>35
PIA	C212	7143	Item type identification code	N		AN	1>3
PIA	C212	1131	Code list identification code	N		AN	1>17
PIA	C212	3055	Code list responsible agency code	N		AN	1>3
PIA	C212		Item number identification	N			
PIA	C212	7140	Item identifier	N		AN	1>35
PIA	C212	7143	Item type identification code	N		AN	1>3
PIA	C212	1131	Code list identification code	N		AN	1>17
PIA	C212	3055	Code list responsible agency code	N		AN	1>3
PIA	C212		Item number identification	N			
PIA	C212	7140	Item identifier	N		AN	1>35
PIA	C212	7143	Item type identification code	N		AN	1>3
PIA	C212	1131	Code list identification code	N		AN	1>17
PIA	C212	3055	Code list responsible agency code	N		AN	1>3

This segment is used to provide additional identification for the current line item.

				DE					_	
Segm.#	Segm.	Composite DE	DE	DE name	MaxUs	Belgilux	Value	Meaning	Туре	Length

#### Dependency notes:

DE 7414: - Qualifier '**NB**': When relevant, the batch number is **required** on line level (#32 PIA+1+<Batch n°>:NB'). Generally, the batch number refers to a best before date.

- Qualifier 'X2' is used in the context of meat traceabilty.
- For meat traceability, either the 'batch number' or the 'Sanitel number' is at least **required**. Their working methods can be found in the annex 'DESADV examples'.

Segm.#	Segm.	Composite DE	DE	DE name	MaxUs	Belgilux	Value	Meaning	Туре	Length
SG10	CPS-	-SG11-SG17			9999					
SG17	LIN-F	PIA-IMD-ME	A-QTY-	DTM-FTX-SG18-SG20	9999					
33	IMD			Item description	25	С				
	IMD		7077	Description format code		D	F	= Free-form	AN	1>3
						D	С	= Code		
	IMD	C272		Item characteristic		D				
	IMD	C272	7081	Item characteristic code		D	72	= Harvest year of the grapes of wine	AN	1>3
	IMD	C272		Code list identification code		N			AN	1>17
	IMD	C272	3055	Code list responsible agency code		N			AN	1>3
	IMD	C273		Item description		R				
	IMD	C273	7009	Item description code		D	<>		AN	1>17
	IMD	C273	1131	Code list identification code		D D		= Organic Claim Agency = FAO fishing areas	AN	1>17
	IMD	C273	3055	Code list responsible agency code		D D		= CEC, European Commission = FAO Food and Agriculture Organization	AN	1>3
	IMD	C273	7008	Item description		D	<>		AN	1>256
	IMD	C273	7008	Item description		D	<>		AN	1>256
	IMD	C273	3453	Language name code		D D D	NL	French Dutch German	AN	1>3
						D	EN	English		
	IMD		7383	Surface or layer code		N			AN	1>3

This segment is used to describe the current line item.

Segm.# Segm. Com	mposite DE DE	DE name	MaxUs Belgilux	Value	Meaning	Туре	Length
------------------	---------------	---------	----------------	-------	---------	------	--------

#### Segment notes:

This segment must be used to mention:

- the controlling agency (with its registration number) that certified the organic product. E.g. IMD+F++:OAG:2:BE-BIO-01:CERTISYS'.

Furthermore, It should be noted that the indication of 'the organization that handed out the bio certification label', is actually only required on the product label itself (cf. EU directive 834/2007). Nevertheless, it should be noted that both kind of information should be exchanged via GDSN rather than via EDI.

- the article description. This can be useful when the trade partner is using webEDI. E.g. IMD+F++:::ITEM DESCRIPTION::FR'
- the vintage year (millésime) of wine if the bottles get each year the same GTIN and the retailer wants to make a distinction. E.g. IMD+C+72+:::2014'
- the fish catch area. E.g. IMD+C++21:X59:400'

#### Dependency notes:

- DE 7077:
- \* use F in case you want to mention the organic controlling agency that certified the organic product or the article description in case of webEDI
- \* use C in case you want to mention the vintage year or fish catch area
- DE 7081: only use this DE with code 72 when the vintage year needs to be exchanged.
- DE 7009: only use this DE to specfiy the coded fish area. The code list can be found on http://www.fao.org/fishery/area/search/en
- DE 1131: when the IMD segment is used to exchange:
  - \* the organic controlling agency: mention OAG
- \* the fish catch area: mention X59
- DE 3055: when the IMD segment is used to exchange:
  - \* the organic controlling agency: mention 2
  - \* the fish catch area: mention 400
- first DE 7008: when the IMD segment is used to exchange:
- \* the organic controlling agency, the code of this agency should be mentioned.

The code list can be found on http://ec.europa.eu/agriculture/ofis\_public/r8/ctrl\_r8.cfm?targetUrl=home&lang=en

- \* article descriptions, the description should be mentioned.
- \* the vintage year, that year should be mentioned.
- second DE 7008: only when the IMD-segment is used to exchange the organic controlling agency the name of this agency should be mentioned.
- DE 3453: only when the IMD-segment is used to exchange article descriptions, the language code should be mentioned.

n.#	Segm.	Composite DE	DE	DE name	MaxUs	Belgilux	Value	Meaning	Туре	Lengtl
		SG11-SG1		DTM-FTX-SG18-SG20	9999					
	MEA			Measurements	10			NET WEIGHT		
	MEA		6311	Measurement purpose code qualifier		R	PD	= Physical dimensions	AN	1>3
	MEA	C502		Measurement details		R		•		
	MEA	C502	6313	Measured attribute code		D	AAC	= Total net weight (Total weight of goods excluding packaging)	AN	1>3
	MEA	C502	6321	Measurement significance code		N		<b>3</b> 1 <b>3 3</b> /	AN	1>3
	MEA	C502	6155	Non-discrete measurement name code		Ν			AN	1>17
	MEA	C502	6154	Non-discrete measurement name		Ν			AN	1>70
	MEA	C174		Value/range		R				
	MEA	C174	6411	Measurement unit code		D D D	LTR	= Kilogram = Liter = Meter	AN	1>3
	MEA	C174	6314	Measurement value		R		Max 3 digits after the decimal point.	AN	1>18
	MEA	C174		Range minimum value		N		1 2	N	1>18
	MEA	C174		Range maximum value		N				
	MEA	C174		Significant digits quantity		Ν				
	MEA		7383	Surface or layer code		N				

This segment is used to specify the actual physical dimensions of the line item being despatched where the product is sold in variable dimensions.

#### Segment notes:

This segment must be used for:

- goods with a **variable nature**: they should have their 'order unit' and 'delivery unit' expressed in 'number of crates/cases/pallets/other' (for #35 QTY), and have their 'exact weight/dimensions' specified in #34 MEA+PD+AAC+KGM:<net weight>'.
- a **delivery in bulk** ("en vrac") for which the quantity can only be expressed in kg, I or m.

The DESADV should express #35 QTY+12:1' and have its real weight specified in #34 MEA+PD+AAC+KGM:<net weight>'.

When indication of weight is relevant, the total net weight is **required** on line level (#34 MEA+PD+AAC+KGM:<net weight>'), and optional at logistic unit level (#24 MEA). If weight is mentioned on both levels, the net weight on line level (#34) precedes the net weight on logistic unit level (#24).

Segm.#	Segm.	Composite DE	DE	DE name	MaxUs	Belgilux	Value	Meaning	Туре	Length
Depend DE 6313	_		nly be use	ed if code KGM is used in DE 6411.						

Segm.#	Segm.	Composite DE	DE	DE name	MaxUs	Belgilux	Value	Meaning	Туре	Length
		-SG11-SG1		DTM-FTX-SG18-SG20	9999					
	QTY		A-Q11-	Quantity	10					
	QTY	C186		Quantity details		R				
	QTY	C186	6063	Quantity type code qualifier		R O		= Despatch quantity (incl. free goods qty) = Number of consumer units in the traded unit	AN	1>3
	QTY	C186	6060	Quantity		R	<>		AN	1>35
	QTY	C186	6411	Measurement unit code		Ν			AN	1>3

This segment is used to specify the quantity of the product identified in the LIN segment (#31).

#### Segment notes:

- Ideally, goods with a **variable nature** should have their 'order unit' and 'delivery unit' expressed in 'number of crates/cases/pallets/other' (for #35 QTY), and have their 'exact weight/dimensions' specified in #34 MEA+PD+AAC+KGM:<net weight>'.
- If it concerns a **delivery in bulk** ("en vrac") for which the quantity can only be expressed in kg, I or m, the DESADV should express #35 QTY+12:<u>1</u>' and have its real weight specified in #34 MEA+PD+AAC+KGM:<net weight>'.

#### Dependency notes:

DE 6063: - Qualifier 12: For each occuring LIN segment, the despatch quantity (QTY+12) is required.

- Qualifier **59**: Optionally, if the supplier wishes, he/she may mention the number of consumer units (the smallest unit) per trade unit.

Segm.#	Segm.	Composite DE	DE	DE name	MaxUs	Belgilux	Value	Meaning	Туре	Length
SG10	CPS.	SG11-SG1	7		9999					
				DTM-FTX-SG18-SG20	9999					
38	DTM			Date/time/period	5	С				
	DTM	C507		Date/time/period		R				
	DTM	C507	2005	Date or time or period function code qualifier		R O O O O D	94 369 X20 2BI	<ul> <li>= Best before date</li> <li>= Production/manufacture date</li> <li>= Packaging date</li> <li>= Slaughtering date</li> <li>= Cutting date</li> <li>= First freezing date</li> </ul>	AN	1>3
	DTM	C507	2380	Date or time or period value		R	<>	>	AN	1>35
	DTM	C507	2379	Date or time or period format code		R	203	B = CCYYMMDDHHMM	AN	1>3

**2**: +32 (0)2 229 18 88

☐: fmcg-foodservice@gs1belu.org

This segment is used to specify relevant dates (and possibly times) of the current line item;

#### Segment notes:

- When relevant (for instance for food or non-food with an expiration date), a best before date (361) is at least **required**.
- Generally, a best before date refers to a batch number.

#### Dependency notes:

- DE 2380: in case no detailed time information is available, fill in 0000 for the hour and minutes (HHMM).
- DE 2005: for frozen fish code 91E must be specified

Segm.#	Segm.	Composite DE	DE	DE name	MaxUs	Belgilux	Value	Meaning	Туре	Length
SG10	CDS	-SG11-SG17	7		9999					
				DTM-FTX-SG18-SG20	9999					
		PIA-IIVID-IVIE								
39	FTX			Free text	99	C				
	FTX		4451	Text subject code qualifier		R	ZZZ	= Mutually defined	AN	1>3
	FTX		4453	Free text function code		Ν				
	FTX	C107		Text reference		Ν				
	FTX	C107	4441	Free text value code		Ν			AN	1>3
	FTX	C107	1131	Code list identification code		Ν			AN	1>35
	FTX	C107	3055	Code list responsible agency code		Ν			AN	1>3
	FTX	C108		Tekst literal		R				
	FTX	C108	4440	Free text value		R	<>	Vat rate	AN	1>5
	FTX	C108	4440	Free text value		R	<>	Net price	AN	1>512
	FTX	C108	4440	Free text value		0	<>	Sales price	AN	1>512
	FTX	C108	4440	Free text value		R	<>	Currency (ISO code)	AN	1>3
	FTX	C108	4440	Free text value		Ν				
	FTX		3453	Language name code		Ν			AN	1>3
	FTX			Free text format code		Ν			AN	1>3

This segment is used to provide free form or coded text information.

#### Segment note:

- Only implement this segment for the following specific business cases and provided it's bilaterally agreed beforehand:
- \* for direct deliveries of goods to franchisees of which 'the GTIN and price is not known in the headquarters', and thus needs to be communicated to the headquarters in order to valorize the despatch advice and create the proforma invoice to match it with the real invoice.
- \* for ultra-fresh products that don't have fixed prices: the prices for that kind of products (e.g. fresh fish) can fluctuate on a daily basis.

There is no agreed price for a determined period. The price can be different on the moment the client orders the products and then the supplier delivers them.

The supplier hereby mentions 'for the trade unit described in the LIN segment', its VAT rate, net price, optionally sales price and currency.

e.g. #39 FTX+ZZZ+++12.50:7.321::EUR'

- Use a dot (.) for decimals.

Segm.#	Segm.	Composite DE	DE	DE name	MaxUs	Belgilux	Value	Meaning	Туре	Length
SG10	CPS-	-SG11-SG1	7		9999					
<b>SG17</b>	LIN-F	PIA-IMD-ME	A-QTY-	DTM-FTX-SG18-SG20	9999					
SG18	RFF				99					
41	RFF			Reference	1	С				
	RFF	C506		Reference		R				
	RFF	C506	1153	Reference code qualifier		D D D	YC4	<ul><li>Administrative Reference Code</li><li>Cutting plant approval number</li><li>Slaughterhouse approval number</li></ul>	AN	1>3
	RFF	C506	1154	Reference identifier		R	<>		AN	1>70
	RFF	C506	1156	Document line identifier		Ν			AN	1>6
	RFF	C506	4000	Reference version identifier		Ν			AN	1>35
1	RFF	C506	1060	Revision identifier		N			AN	1>6

This segment is used to specify any references which are for the line item only.

### Depency notes:

- DE1153:

<sup>\*</sup> In case of excise goods, the 'Administrative Reference Code' (AWT) may be identified.

<sup>\*</sup> Qualifiers 'YC4 & YC5' are used in the context of meat traceabilty. Their working method can be found in the annex 'DESADV examples'.

Segm.#	Segm.	Composite DE	ÞΕ	DE name	MaxUs	Belgilux	Value	Meaning	Туре	Length
G10	CPS-	SG11-SG17			9999					
G17	LIN-F	PIA-IMD-MEA	A-QTY-	DTM-FTX-SG18-SG20	9999					
	LOC				100					
	LOC			Place/location identification		С				
43	LUC			Place/location identification		C				
	LOC		3227	Location function code qualifier		D	7	= Place of delivery	AN	1>3
	LOC		3221	Location function code qualifier		D		= Country of birth	AIN	1/3
						D		= Country of fattening		
						D		= Slaughterhouse		
						D		= Cutting plant		
						D		= Country of slaughter		
						D	243	= Country of cutting		
						D	244	= Global Gap number		
							300			
	LOC	C517		Location identification		R				
	LOC	C517	3225	Location name code		D	<gln></gln>		AN	1>13
						D		e.g. Comeos code		
							CODE>			
						D	<iso></iso>	e.g. country code		
	LOC	C517		Code list identification code		N			AN	1>17
	LOC	C517	3055	Code list responsible agency code		D		= ISO (e.g. country code/FAO fish area)	AN	1>3
						D	60	= assigned by a national trade agency (e.g.		
								Comeos codes)		
						D	9	= GS1 (e.g. GLN)		
	LOC	C517	3224	Location name		N			AN	1>256
	LOC	C519		Related location one identification		N				
	LOC	C519		First related location name code		N			AN	1>25
	LOC	C519		Code list identification code		N			AN	1>17
	LOC	C519		Code list responsible agency code		Ν			AN	1>3
	LOC	C519	3222	First related location name		Ν			AN	1>70

Segm.#	Segm.	Composite DE	DE	DE name	MaxUs	Belgilux Value	Meaning	Туре	Length
	1.00	0.550		Deleted by a first transfer for	ı	ls:		1	1
	LUC	C553		Related location two identification		N			
	LOC	C553	3233	Second related location name code		N		AN	1>25
	LOC	C553	1131	Code list identification code		N		AN	1>17
	LOC	C553	3055	Code list responsible agency code		N		AN	1>3
	LOC	C553	3232	Second related location name		N		AN	1>70
	LOC		5479	Relation code		N		AN	1>3

This segment is used to identify a location relevant to the trade item in the LIN segment.

#### Segment notes:

This segment should only be used in case of:

- transshipment (= 'n' ultimate destinations) to specify the store for which the goods are ultimately intended.

(In case of cross dock however (= only '1' ultimate destination), use (#9) NAD+UC)

('This is not to be mistaken with (#9) NAD+DP that specifies the GLN of the delivery address, where the goods will be delivered in the first place)

- meat traceability requirements need to be met.

#### Dependency notes:

- DE 3227:
- \* Qualifier 7 must be used in case of a transshipment.
- \* Qualifiers 241, 242, 246, 30E, 243 and 244 must be used for meat traceabilty. Their working method can be found in the annex 'DESADV examples'
- \* Qualifier 306 must be used in case of sustainable fruit and vegetables to mention the Global Gap Number
- DE 3225:
- \* A GLN of the store should be mentioned in case of transshipment
- \* In case of meat traceability a GLN or a "Comeos code" should be used when in DE 3227 a reference is made to a location (code 246 and 30E), and an ISO code when reference is made to a country (241, 242, 243 and 244).
- DE 3055:
- \* When an ISO code is mentioned in DE 3225, code 5 should be used.
- \* When a GLN is mentioned in DE 3225, code 9 should be used.
- \* When a "Comeos code" is mentioned in DE 3225, code 60 should be used.

Segm.#	Segm.	Composite DE	DE	DE name	MaxUs	Belgilux	Value	Meaning	Туре	Length
56	CNT			Control total	5	M				
	CNT	C270		Control		R				
	CNT	C270	6069	Control total type code qualifier		R	2	= Number of line items in message	AN	1>3
	CNT	C270	6066	Control total value		R	<>		N	1>18
	CNT	C270	6411	Measurement unit code					AN	1>3

This segment is used to specify the number of line items in the message. E.g.:CNT+2:9'

57	UNT	Message trailer	1 M			
	UNT	0074 Number of segments in the message	R	<>	N	1>6
	UNT	0062 Message reference number	R	<>	AN	1>14

This segment is a mandatory UN/EDIFACT segment. It must always be the last segment in the message before the interchange trailer segment UNZ.

UNZ	Interchange trailer	M			
UNZ	0036 Interchange control count	R	<> Number of messages within the interchange	N	1>6
UNZ	0020 Interchange control reference	R	<> Identical to DE 0020 in UNB segment	AN	1>14

This segment is to provide the trailer of an interchange (serves as envelope).



# Harmonized Order to Cash (HO2C) V3 DESADV examples

#### Content

1.	<b>Simple despatch advice</b> <sup>1</sup> for a uniform and mixed pallet for DC delivery, with minimal required information and corresponding GS1 logistic label	4
2.	About RTI management (to keep track of the 'means to transport goods')	6
3.	Delivery of crates  Non-serialized crates on pallets  Empty crates as part of a logistic unit (also called stabilization crates)  Empty crates NOT being part of a logistic unit  Serialized crates on pallets	8
4.	Delivery of complex pallets Stacked pallets Half pallets delivered on mother pallet Half pallets without mother pallet but wrapped together Single half pallet	13
5.	Delivery of self-assembled trolleys (variable number of shelves) Self-assembled uniform trolley (carrying the same GTIN) Self-assembled mixed trolley (carrying different GTINs)	17
6.	Goods with a variable weight	18
7.	Goods subject to traceability requirements  Traceability of meat  Traceability of 'bulk meat that has to stay together' (specific business Traceability of fish	19 case)
9.	Direct delivery to a store Cross docking & transshipment (synonym 'flux alloti') .Backhauling	22 22 23
11	.Home delivery	24
12	. Non-hierarchical DESADV	26
13	Different best before dates/batch numbers within 1 GTIN More or less goods delivered in regards to what was ordered Free goods Promotional variant number Goods in consignment Consumer empties Logistics service provider (LSP)	27

 $<sup>^{\</sup>rm 1}$  'Despatch advice' (also called 'Advanced Shipping Note' or 'ASN') is hereafter mentioned as 'DESADV', which is the GS1 EANCOM® term for 'despatch advice'.

Log of changes:

Version	Date	Change
3	1 06 2019	<ul><li>Added GRAI to cross docking example</li><li>Added example fish traceability</li></ul>
2.0	Jan 2018	Changed url RTI-list from <a href="https://www.qs1.nl/sites/default/files/so">https://www.qs1.nl/sites/default/files/so</a> emballagecodes gs1beneluxrtilist.pdf into <a href="https://www.gs1.nl/sites/default/files/so">https://www.gs1.nl/sites/default/files/so</a> emballagecodes gs1beneluxrtilist.xlsx
2.0	Apr 2017	<ul> <li>Removed indication that GRAIs are optional</li> <li>Added example of non-hierarchical DESADV</li> <li>Added examples of 3 sub scenarios of home delivery</li> <li>Removed "package type description codes" from PAC segments that follow immediately after CPS+1</li> <li>Updated link to manual logistic label and its annex + manual meat traceability.</li> </ul>
1.0	Feb 2016 Aug 2015 July 2014	<ul> <li>Example changed to add Application Code BELU_V2 as it is a Required Value in UNB DE0026</li> <li>Refinement about consumer empties in the footnote of "2.About RTI management" and "11. About".</li> <li>Refinement in 9. Cross docking &amp; transshipment.</li> <li>Making documentation available.</li> </ul>

#### **Contact:**

EDI@gs1belu.org +32 (0) 2 290 57 84

### 1. Simple despatch advice

For a uniform and mixed pallet for DC delivery, with minimal required information and corresponding GS1 logistic label.

**Example**: Supplier delivers 2 logistic units, each identified by a SSCC. One is a **uniform** pallet. The other is a **mixed** pallet containing 2 different GTINs.

#	<b>UNB</b> +UNOC:3+5422222000005:14+	Interchange header
"	5411111000002:14+120530:0812+	Interchange header
	4568++BELU V3'	
1	UNH+5174+DESADV: D:01B:UN:EAN007'	Message header
2	<b>BGM</b> +351+2310+9'	The DESADV number is 2310
3	<b>DTM</b> +137:201305300000:203'	Message date 30th of May 2013
3	<b>DTM</b> +2:201305300000:203'	Requested delivery date 30th of May 2013
3	<b>DTM</b> +17:201305300000:203'	Estimated delivery date 30th of May 2013
7	RFF+ON:1202'	DESADV is related to order number 1202
9	NAD+BY+5411111000002::9'	Buyer identified by GLN 5411111000002
9	<b>NAD</b> +SU+5422222000005::9'	Supplier identified by GLN 5422222000005
9	NAD+DP+5411111000115::9'	Delivery party identified by GLN 5411111000115
22	CPS+1'	General/entire consignment
23	PAC+2'	There are 2 (loaded) logistic carriers
22	CPS+2+1'	The first packing is being described
23	PAC+1++201'	It concerns 1 pallet 80 x 120 cm
27	PCI+33E'	The logistic unit is marked with
30 27	GIN+BJ+054222220008613702' PCI+41G'	SSCC 054222220008613702
30	GIN+DA+0662510000767'	The asset type is identified by nGRAI 0662510000767
30	GINTDATOOCZSIOOOOTOT	(=CHEP P1208, Plastic pallet 800 x 1200)
31	LIN+1++5422222001002:SRV'	The logistic unit carries 27 units
32	<b>PIA</b> +1+LOT545:NB'	of GTIN 5422222001002, marked with batch number
35	QTY+12:27'	LOT545 and best before date 12 <sup>th</sup> of September
38	<b>DTM</b> +361:201309120000:203'	2013.
22	CPS+3+1'	The second packing is being described
23	<b>PAC</b> +1++201'	It concerns 1 pallet 80 x 120 cm
27	PCI+33E'	The logistic unit is marked with
30	GIN+BJ+054222220008613719'	SSCC 054222220008613719
27	PCI+41G'	The asset type is identified by nGRAI 0662510000767
30	<b>GIN</b> +DA+0662510000767'	(=CHEP P1208, Plastic pallet 800 x 1200)
31	LIN+2++5422222001001:SRV'	The logistic unit carries 13 units of GTIN
32	PIA+1+LOT546:NB'	5422222001001, marked with batch number LOT546
35	QTY+12:13'	and best before date 13th of September 2013.
38	<b>DTM</b> +361:201309130000:203'	
31	LIN+3++5422222002003:SRV'	The logistic unit also carries 10 units of GTIN
32	PIA+1+LOT547:NB'	5422222002003, marked with batch number LOT547
35	QTY+12:10'	and best before date 15th of September 2013.
38	<b>DTM</b> +361:201309150000:203'	
56	CNT+2:3'	In total, there are 3 line items.
57	<b>UNT</b> +37+5174'	In total, there are 37 segment lines.
	<b>UNZ</b> +1+4568'	Interchange trailer.

### **Corresponding GS1 logistic labels:**



#### Free Information

Eg. Company Name of Sender, Address, Product Description

#### SSCC: 054222220008613702

Product description

CONTENT: 5422222001002

COUNT: 27





#### Free Information

Eg. Company Name of Sender, Address, Product Description

SSCC: 054222220008613719



#### 2. About RTI management (logistic carriers)

To allow the recipient to **count** (or *respectively track*) all incoming logistic carriers such as pallets and crates (generally referred to as RTI<sup>2</sup>), the 'asset type' (or respectively the 'individual asset') can be uniquely identified in the DESADV.

- The 'asset type' is identified in 2 ways:
  - Generically, the class of the package type with a "package type description code".
    - e.g. 202 = pallet ISO 2: Standard pallet with dimensions 100 X 120 cm.
  - Specifically, the precise brand/type of the package with a non-serialized "global returnable asset identifier" (nGRAI).
     e.g. 0662510000019 = CHEP B1210A, Block Pallet, perimetric 1200x1000

Both identifications can be found on the GS1 BeNeLux RTI list<sup>3</sup>: https://www.gs1.nl/sites/default/files/so\_emballagecodes\_gs1beneluxrtilist.xlsx

- The 'individual asset' is identified with a serialized GRAI (sGRAI).

Note: RTIs are not to be confused with consumer empties.4

#### How to use the 'GS1 BeNeLux RTI list'?

1. Look up the "package type description code" and the nGRAI in the list

Official owner  Party who has allocated the identification code (nGRAI) to the asset type.	Description of 'asset type'  Relevant information on colour, material, weight, specifications D/LxWxH in mm, etc.	Allocated nGRAI  (In the Netherlands this is known as the GTIN for 'emballage'.) This is the identification code to use in EDI messages.	Package type description code EANCOM codelist 7065
CHEP	CHEP P0604A, Black or Blue Plastic Pallet, 600x400	0662510000163	203
	CHEP P1208, Plastic pallet, 1200x800		201
CHEP	CHEP P1210B, Plastic Pallet, 1200x1000	0662510000774	202
2. Mention that code in the  • Package type descrip  • nGRAI in #30 GIN+I	ption code in #23 PAC		
22 <b>CPS</b> +3+1′	The second packing is	hoing doscribed	
23 <b>PAC</b> +1++201'			
	It concerns 1 standard	l pallet dimensions 8	80 X 120 cm.
27 <b>PCI</b> +33E'	The logistic unit is mar	ked with	
30 <b>GIN</b> +BJ+054222220008613719'	SSCC 0542222200086		
27 <b>PCI+41</b> G'			
	The asset type is ident	ified by nGRAI 0662	2510000767
30 <b>GIN</b> +DA+0662510000767	(=CHEP P1208, Plastic pa		
	( C. I.E. 1 1200, 1 lastic pe	ance, 1200 x 000)	

 $<sup>^2</sup>$  RTI stands for `reusable transport items', also called `assets'. These are means to transport/move goods, e.g. a pallet, a crate, a barrel.

<sup>&</sup>lt;sup>3</sup> The GS1 BeNeLux RTI list replaces the former GS1 Belgilux RTI list and GS1 Nederland Levensmiddelen Emballagelijst.

<sup>&</sup>lt;sup>4</sup> Consumer empties are (B2C) objects that are acquired by consumers because it carries or contains the good(s) to be 'consumed', and are afterwards returned to the retailer in exchange for a refund. Examples of consumer empties are empty bottles and empty bottle crates. Under no circumstances is the DESADV to (explicitly/separately) specify the embedded consumer empties for a delivery of beverages.

#### How to interpret this DESADV in terms of RTI?

The DESADV indicates one (1) pallet (cf. #23 PAC) of type nGRAI 0662510000767 (cf. #30 GIN).

For a complete DESADV example, see p 4.

#### How to mention RTI belonging to an encompassed GTIN?

This is the case when RTI is a composing part of the ordered trade unit/GTIN (e.g. the pallet that is part of the trade item 'pallet of biscuits'). Each asset type needs to be explicitly mentioned, even when proper data synchronization (via GDSN) is already in order. The same accounts for the INVOIC; the RTI of an encompassed GTIN needs to be explicitly mentioned in the INVOIC, when appropriate.

#### 3. Delivery of crates

**Example 1**: **Non-serialized crates on pallets**. The supplier delivers 4 pallets with (non-serialized) crates on.

The first logistic unit (SSCC-1) carries

14 crates (of the same type) containing 28 units of GTIN-1.

The second logistic unit (SSCC-2) carries

14 crates (of the same type) of which 6 crate<sup>5</sup> contain GTIN-1

and 8 crates contain GTIN-2.

The third logistic unit (SSCC-3) carries

6 crates containing GTIN-1

and 10 crates (of another type) containing GTIN-2.

The fourth logistic unit (SSCC-4) carries

18 crates containing GTIN-2

and 2 empty (stabilization) crates (on top of the pile).

Notice how the DESADV (for reasons of RTI management) explicitly specifies 'per pallet' and 'per crate type' its content (in that top down order) via the 'CPS-PAC-PCI-GIN segment group'6. It allows the supplier to indicate **which** crate type he/she despatched (cf. GIN+DA) and **how many** (cf. PAC+X).

# 22 23 22 23 27 30 27 30	CPS+1' PAC+4'  CPS+2+1' PAC+1++201' PCI+33E' GIN+BJ+ <sscc-1>' PCI+41G' GIN+DA+<ngrai-1>'</ngrai-1></sscc-1>	General/entire consignment There are 4 logistic carriers The first packing (pallet level) is being described. It concerns 1 pallet 80 x 120 cm The logistic unit is marked with SSCC-1 The pallet type is identified by nGRAI-1
22	CPS+3+2' PAC+14++CR'	The packing within the pallet level (crate level) is being described.
27 30	PCI+41G' GIN+DA+ <ngrai-2>'</ngrai-2>	It concerns 14 crates of type nGRAI-2.
31 32 35 38	LIN+1++ <gtin-1>:SRV' PIA+1+LOT545:NB' QTY+12:28' DTM+361:201309120000:203'</gtin-1>	The 14 crates carry in total 28 units of GTIN-1.
22 23 27	CPS+4+1' PAC+1++201' PCI+33E'	The next packing on pallet level is being described. It concerns 1 pallet 80 x 120 cm

<sup>&</sup>lt;sup>5</sup> Notice how this DESADV example does not split up the 6 and 8 crates (because they have the same crate type). Nevertheless, if relevant for one reason or another, you could easily split up the two by repeating the CPS-PAC-PCI-GIN segment group. If so, you end up with CPS+5+4 specifying the 6 crates, and CPS+6+4 specifying the 8 crates.

<sup>&</sup>lt;sup>6</sup> Check the (technical) DESADV documentation (p 14 and 15) for more information about making hierarchical relationships via the CPS segment group.

30	GIN+BJ+ <sscc-2>'</sscc-2>	The logistic unit is marked with SSCC-2
27	PCI+41G'	The pallet type is identified by nGRAI-1
30	GIN+DA+ <ngrai-1>'</ngrai-1>	
22	CPS+5+4'	As for the crate level,
23	<b>PAC</b> +14++CR'	there are 14 crates on SSCC-2.
27	PCI+41G'	
30	GIN+DA+ <ngrai-2>'</ngrai-2>	The crate type is identified by nGRAI-2.
30	GIN DAT TIGNAT-27	
31	LIN+2++ <gtin-1>:SRV'</gtin-1>	The 14 crates carry in total 12 units of GTIN-1
32		and 24 units of GTIN-2.
	PIA+1+LOT545:NB'	
35	QTY+12:12'	
38	<b>DTM</b> +361:201309120000:203'	
31	LIN+3++ <gtin-2>:SRV'</gtin-2>	
32	PIA+1+LOT546:NB'	
35	QTY+12:24'	
38	<b>DTM</b> +361:201309130000:203'	
22	CPS+6+1'	The third packing on pallet level is being described.
23	<b>PAC</b> +1++201'	It concerns 1 pallet 80 x 120 cm
27	PCI+33E'	To some of panet of A 120 cm
30	GIN+BJ+ <sscc-3>'</sscc-3>	Logistic unit is marked with SSCC 2
27	PCI+41G'	Logistic unit is marked with SSCC-3
30	GIN+DA+ <ngrai-1>'</ngrai-1>	The pallet type is identified by nGRAI-1
22	CPS+7+6'	On cypto lovel, the first syste type is being d
23	<b>PAC</b> +6++CR'	On crate level, the first crate type is being described.
27	PCI+41G'	It concerns 6 crates of type nGRAI-2.
30		
30	GIN+DA+ <ngrai-2>'</ngrai-2>	
0.1		The 6 crates carry in total 12 units of GTIN-1.
31	LIN+4++ <gtin-1>: SRV'</gtin-1>	,
32	PIA+1+LOT545:NB'	
35	QTY+12:12'	
38	<b>DTM</b> +361:201309120000:203'	
22	CPS+8+6'	Still on crate level, the second crate type and its
23	<b>PAC</b> +8++CR'	content is being described.
27	<b>PCI</b> +41G'	
30	GIN+DA+ <ngrai-3>'</ngrai-3>	
		The 9 crates carry in total 24 units of CTIN 2
31	LIN+5++ <gtin-2>:SRV'</gtin-2>	The 8 crates carry in total 24 units of GTIN-2.
32	<b>PIA</b> +1+LOT546:NB'	
35	QTY+12:24'	
38	DTM+361:201309130000:203'	
30	2	
22	CPS+9+1'	The fourth pooling or rollet level
		The fourth packing on pallet level
23	PAC+1++201'	is being described. It concerns 1 pallet
27	PCI+33E'	80 x 120 cm
30	GIN+BJ+ <sscc-4>\</sscc-4>	Logistic unit is marked with SSCC-4
27	PCI+41G'	The pallet type is identified by nGRAI-1
30	GIN+DA+ <ngrai-1>'</ngrai-1>	
22	CPS+10+9'	As for the crate level,
23	<b>PAC</b> +18++CR'	it concerns 18 crates of type nGRAI-3.
27	<b>PCI</b> +41G'	7,5000000000000000000000000000000000000
30	GIN+DA+ <ngrai-3>'</ngrai-3>	
		The crates carry in total 20 units of CTIN 2
31	LIN+6++ <gtin-2>:SRV'</gtin-2>	The crates carry in total 28 units of GTIN-2.
<u> </u>		

32 35 38	PIA+1+LOT545:NB' QTY+12:28' DTM+361:201309120000:203'	
22 23 27 30	CPS+11+9' PAC+2++CR' PCI+41G' GIN+DA+ <ngrai-3>'</ngrai-3>	Still on crate level, 2 crates of type nGRAI-3 are mentioned separately without LIN segment underneath. These are considered as empty 'stabilization' crates.
56 57	CNT+2:6' UNT+85+5174' UNZ+1+4568'	In total, there are 6 line items. In total, there are 85 segment lines Interchange trailer

## **Example 2:** How to cover empty assets that are part of a logistic unit? (E.g. stabilization crates)

This is the case when empty crates are placed on top of 'crates containing goods'. These empty assets are distinguished from the 'assets carrying goods', by mentioning them in another CPS-PAC-PCI-GIN segment group **without** a referring LIN segment underneath. (See example above, case SSCC-4).

### **Example 3:** How to cover empty assets that are **NOT** part of the logistic unit?

This is the case when empty assets are transported in the same truck and thus considered as part of the consignment, but packed separately from the goods.

Because this empty RTI is **NOT** part of the logistic unit, it is expected in the non-structured part of the DESADV, i.e. **between CPS+1' and CPS+2+1'** requiring a specific approach and code value (see example below). Note that this is the only business case in which the LIN segment only indicates a sequence number.

#		
22	CPS+1'	General/entire consignment
23	PAC+4'	There are 4 (loaded) logistic carriers
31	LIN+1'	10 empty assets of nGRAI-3
32	PIA+5+ <ngrai-3>:SUE'</ngrai-3>	are despatched.
35	<b>QTY</b> +12:10'	are despatched.
22	<b>CPS</b> +2+1'	The first packing (pallet level) is being described.
23	<b>PAC</b> +1++201'	It concerns 1 pallet 80 x 120 cm
27	<b>PCI</b> +41G'	'
30	GIN+DA+ <ngrai-1>'</ngrai-1>	
31	<b>LIN</b> +2++ <gtin-1>:SRV'</gtin-1>	carrying GTIN-1.

#### Example 4: Serialized crates on pallets

The supplier sends 2 pallets with serialized crates. The first logistic unit (SSCC-1) carries crate sGRAI-1 containing 2 units of GTIN-1, crate sGRAI-2 containing 2 units of GTIN-1, crate sGRAI-3 containing 2 units of GTIN-1,

Notice how the DESADV explicitly specifies 'per pallet' and 'per serialized crate' its content (in that top down order) via the 'CPS-PAC-PCI-GIN segment group'.

# 22 23 22 23 27 30 27 30	CPS+1' PAC+2'  CPS+2+1' PAC+1++201' PCI+33E' GIN+BJ+ <sscc-1>' PCI+41G' GIN+DA+<ngrai-1>'</ngrai-1></sscc-1>	General/entire consignment There are 2 logistic carriers  The first packing (pallet level) is being described. It concerns 1 pallet 80 x 120 cm  The logistic unit is marked with SSCC-1 The pallet type is identified by nGRAI-1
22 23 27 30 31 32 35 38	CPS+3+2' PAC+1++CR' PCI+41G' GIN+DB+ <sgrai-1>'  LIN+1++<gtin-1>:SRV' PIA+1+LOT545:NB' QTY+12:2' DTM+361:201309120000:203'</gtin-1></sgrai-1>	The packing within the pallet level (crate level) is being described.  It concerns a serialized crate (cf. code DB <sup>7</sup> ) identified by sGRAI-1.  This crate contains 2 units of GTIN-1.
22 23 27 30 31 32 35 38	CPS+4+2' PAC+1++CR' PCI+41G' GIN+DB+ <sgrai-2>'  LIN+2++<gtin-1>:SRV' PIA+1+LOT545:NB' QTY+12:2' DTM+361:201309120000:203'</gtin-1></sgrai-2>	Still on crate level.  The second serialized crate identified by sGRAI-2. also contains 2 units of GTIN-1.
22 23 27 30 31	CPS+5+2' PAC+1++CR' PCI+41G' GIN+DB+ <sgrai-3>'  LIN+3++<gtin-1>:SRV'</gtin-1></sgrai-3>	Still on crate level.  The third serialized crate identified by sGRAI-3 contains 2 units of GTIN-1.

 $<sup>^{7}</sup>$  It speaks for itself that the use of qualifier "DB" is not restricted to crates. It can be used for any kind of RTI that needs to be individually identified.

#### 4. Delivery of complex pallets

Tip: Recommendations on the SSCC labeling of complex pallets can be found in the international logistic label guideline: <a href="https://www.gs1belu">https://www.gs1belu</a>

.org/nl/downloads/manual/gs1-logistic-label-guideline-2016



#### + the Belgilux annex:

- Dutch: <a href="https://www.gs1belu.org/nl/downloads/manual/gs1-logistics-label-annex-gs1-belgium-luxembourg">https://www.gs1belu.org/nl/downloads/manual/gs1-logistics-label-annex-gs1-belgium-luxembourg</a>
- French: <a href="https://www.gs1belu.org/fr/downloads/manual/gs1-logistics-label-annexe-gs1-belgium-luxembourg">https://www.gs1belu.org/fr/downloads/manual/gs1-logistics-label-annexe-gs1-belgium-luxembourg</a>

**Example 1: Stacked pallets** (with or without global wrapping) Supplier delivers 9 logistic units stacked on top of each other.

Заррп	er delivers 9 logistic driits stacked or	sscc 1
#22 #23	 CPS+1' PAC+9'	General consignment level The shipment contains 9 logistic carriers
#22	CPS+2+1'	Description of 1st packing
#23	PAC+1++201'	It concerns 1 pallet 80 x 120 cm
#24	MEA+PD+AAC+KGM:200' OPTIONAL	The defined in a painer of X 120 and
#27	PCI+33E'	The logistic unit is identified by SSCC-1
#30	GIN+BJ+SSCC-1'	The logistic unit is identified by 55cc 1
#27	PCI+41G'	The pallet type is identified by pCDAI 1
#30	GIN+DA+nGRAI-1'	The pallet type is identified by nGRAI-1
#31	LIN+1++GTIN-1:SRV'	T
#34	MEA+PD+AAC+KGM:200'	The logistic unit contains 50 units of GTIN-1
	REQUIRED when relevant	
#35	QTY+12:50'	
#22	CPS+3+1'	Description of 2 <sup>nd</sup> packing
#23	PAC+1++201'	It concerns 1 pallet 80 x 120 cm
#27	PCI+33E'	Te contect to 1 pance oo x 120 cm
#30	GIN+BJ+SSCC-2'	The logistic unit is identified by SSCC-2
#27	PCI+41G'	The logistic unit is identified by 55cc 2
#30	GIN+DA+nGRAI-1'	The nellet type is identified by nCDAI 1
#31	LIN+2++GTIN-1:SRV'	The pallet type is identified by nGRAI-1
#34	MEA+PD+AAC+KGM:200'	TI I
	REQUIRED when relevant	The logistic unit contains 50 units of GTIN-1
#35	QTY+12:50'	
#22	CPS+4+1'	Description of 3 <sup>rd</sup> packing
#23	PAC+1++201'	It concerns 1 pallet 80 x 120 cm
#27	PCI+33E'	The logistic unit is identified by SSCC-3
#30	GIN+BJ+SSCC-3'	The legistic diffe is identified by 5500 5
#27	PCI+41G'	The pallet type is identified by nGRAI-1
#30	GIN+DA+nGRAI-1'	The panet type is identified by flockar-1
#31	LIN+3++GTIN-1:SRV'	The logistic unit contains FO write of CTIM 4
#34	MEA+PD+AAC+KGM:200'	The logistic unit contains 50 units of GTIN-1
	REQUIRED when relevant	
#35	QTY+12:50'	

How to cover stacked pallets that are wrapped together?

It makes no difference whether or not the logistic units are wrapped together. However, should there be an optional global label (with serial code) on top of the 3 stacked pallets, then this code is **NOT** to be mentioned in the DESADV.



**Example 2: Half pallets delivered on mother pallet** (with or without wrapping) The supplier delivers 9 logistic units, each carrying 2 half pallets<sup>8</sup>.

	sscc1
CPS+1' PAC+9'	General consignment level The shipment contains 9 logistic carriers (irrespective of the half pallets it's carrying)
CPS+2+1' PAC+1++201' MEA+PD+AAC+KGM:150'OPTIONAL PCI+33E' GIN+BJ+SSCC-1' PCI+41G' GIN+DA+nGRAI-1'	Description of the 1 <sup>st</sup> packing (mother pallet) It concerns 1 pallet 80 x 120 cm The logistic unit is identified by SSCC-1 The asset type (mother pallet) is identified by nGRAI-1
CPS+3+2' PAC+1++200' PCI+41G' GIN+DA+nGRAI-2' LIN+1++GTIN-1:SRV' PIA+1+LOT656:NB' MEA+PD+AAC+KGM:75' REQUIRED when relevant QTY+12:40' DTM+361:201310100000:203'	Description of the packing (on half pallet level) It concerns 1 half pallet 80 x 60 cm The asset type is identified by nGRAI-2.  The half pallet is carrying 40 units of GTIN-1, with best before date 10 <sup>th</sup> of Oct 2013 and lot number LOT656.
CPS+4+2' PAC+1++200' PCI+41G' GIN+DA+nGRAI-2' LIN+2++GTIN-1:SRV' PIA+1+LOT650:NB' MEA+PD+AAC+KGM:75' REQUIRED when relevant QTY+12:40' DTM+361:201308100000:203'	Still on half pallet level It concerns another half pallet 80 x 60 cm The asset type is identified by nGRAI-2.  The half pallet is carrying 40 units of GTIN-1, with best before date 10 <sup>th</sup> of Aug 2013 and lot number LOT650.
CPS+5+1'	Description of the second (mother) pallet.

**Note**: Although the content is described on 'half pallet level', the SSCC is only indicated on the (above mentioned) mother pallet level. The hierarchical composition (with CPS+ $\underline{2}$ +1 indicating the SSCC and CPS+3+ $\underline{2}$ ; CPS+4+ $\underline{2}$  describing the content) allows to link the SSCC to the content of the half pallets.

 $<sup>^8</sup>$  Note that the whole (i.e. the mother pallet together with the half pallets) is to be regarded as 1 logistic unit. This composition is thus identified by 1 SSCC (instead of 1 SSCC per half pallet).

# **Example 3: Half pallets without mother pallet, but wrapped together** The supplier delivers 4 logistic units, consisting of 8 half pallets.<sup>9</sup>

CPS+1' PAC+8'	General consignment level The shipment contains 8 logistic car
CPS+2+1' PAC+2++200' MEA+PD+AAC+KGM:150'OPTIONAL PCI+33E'	Description of the 1 <sup>st</sup> packing The packing consists of 2 half pallets 80 x 60 cm The logistic unit is identified by SSCC-1.
GIN+BJ+SSCC-1' PCI+41G' GIN+DA+nGRAI-2'	The asset types are identified by nGRAI-2.
LIN+1++GTIN-1:SRV'  MEA+PD+AAC+KGM:130'  REQUIRED when relevant  PIA+1+LOT656:NB'  QTY+12:40'  DTM+361:201310100000:203'	The logistic unit carries 40 units of GTIN-1, with best before date 10 <sup>th</sup> of Oct 2013 and lot number LOT656.
LIN+2++GTIN-2:SRV' MEA+PD+AAC+KGM:20' REQUIRED when relevant PIA+1+LOT670:NB' QTY+12:60' DTM+361:201310200000:203'	The logistic unit also carries 60 units of GTIN-2, with best before date 20 <sup>th</sup> of Oct 2013 and lot number LOT670.
CPS+3+1' PAC+2++200'	Description of the next packing. The packing consists of <u>2 half pallets</u> 80 x 60 cm
PCI+33E' GIN+BJ+SSCC-2' PCI+41G'	The logistic unit is identified by SSCC-2.
GIN+DA+nGRAI-2'	The asset types are identified by nGRAI-2.
LIN+3++ <i>GTIN-1</i> :SRV'	

 $<sup>^9</sup>$  Note that the "2 half pallets wrapped together" are to be regarded as the logistic unit, and are thus identified by 1 SSCC only (instead of each half pallet separately).

**Example 4: Single half pallet**The supplier delivers 3 (single) half pallets, each identified by SSCC.

	SSCC 1
CPS+1' PAC+3'	General consignment level The shipment contains 3 logistic carriers
CPS+2+1' PAC+1++200' MEA+PD+AAC+KGM:150'OPTIONAL	Description of the 1 <sup>st</sup> packing The packing consists of a half pallet 80 x 60 cm
PCI+33E' GIN+BJ+SSCC-1' PCI+41G'	The logistic unit is identified by SSCC-1.
GIN+DA+nGRAI-2'	The asset type is identified by nGRAI-2.
LIN+1++GTIN-1:SRV' PIA+1+LOT656:NB' MEA+PD+AAC+KGM:150' REQUIRED when relevant QTY+12:40' DTM+361:201310100000:203'	The logistic unit is carrying 40 units of GTIN-1, with best before date 10 <sup>th</sup> of Oct 2013 and lot number LOT656.
CPS+3+1' PAC+1++200' MEA+PD+AAC+KGM:150'	Description of the next packing. The packing consists of a half pallet 80 x 60 cm
PCI+33E' GIN+BJ+SSCC-2'	The logistic unit is identified by SSCC-2.
PCI+41G' GIN+DA+nGRAI-2'	The asset type is identified by nGRAI-2.
LIN+2++GTIN-2:SRV' PIA+1+LOT730:NB' MEA+PD+AAC+KGM:150' REQUIRED when relevant QTY+12:60' DTM+361:201310200000:203'	The logistic unit is carrying 60 units of GTIN-2, with best before date 20 <sup>th</sup> of Oct 2013 and lot number LOT730.

#### 5. Delivery of self-assembled trolleys (variable number of shelves)

Whenever possible a trolley should be identified with only 1 (nGRAI) code. In some cases however, the supplier 'assembles' the trolley and shelves himself. If these self-assembled trolleys can only be identified by (the nGRAI of) its composing parts (e.g. wheels, shelves) then this is done as follows:

**Example 1: Self-assembled uniform trolley**. The supplier delivers a uniform trolley (carrying 50 units of GTIN-1). Note how the supplier specifies the number of shelves (5) in an additional CPS-PAC segment group.

#22 #23 #27 #30 #27 #30 #30	CPS+2+1'  PAC+1++TRE'  PCI+33E'  GIN+BJ+SSCC-1'  PCI+41G'  GIN+DA+8716532001140'  GIN+DA+8716532001119'	It concerns 1 trolley.  The logistic unit is marked with SSCC. The asset type is identified by nGRAIs (it concerns the trolley post and the wheels)
#22 #23 #27 #30	CPS+3+2' PAC+5++PU' PCI+41G' GIN+DA+8716532001157'	The second packing is being described (i.e. the 5 shelves on the trolley).  The asset type is identified by nGRAI (shelf)
#31 #35	LIN+1++< <i>GTIN-1</i> >:SRV' QTY+12:50'	The 5 shelves carry 50 units of GTIN-1.

**Example 2: Self-assembled mixed trolley**. The supplier delivers a mixed trolley (carrying different GTINs). In this case it is recommended (by the EDI Committee) to specify the content per shelf (as such):

#22 #23 #27 #30 #27 #30 #30	CPS+2+1'  PAC+1++TRE'  PCI+33E'  GIN+BJ+SSCC-1'  PCI+41G'  GIN+DA+8716532001140'  GIN+DA+8716532001119'  CPS+3+2'  PAC+1++PU'	It concerns 1 trolley.  The logistic unit is marked with SSCC. The asset type is identified by nGRAIs (it concerns the trolley post and the wheels)  The second packing is being described
#23 #27	PAC+1++PU' PCI+41G'	(i.e. the first shelf on the trolley).
#30	GIN+DA+8716532001157'	The asset type is identified by nGRAI (shelf)
#31 #35	LIN+1++< <i>GTIN-1</i> >:SRV' QTY+12:10' 	The shelf carries 10 units of GTIN-1.
#22	CPS+4+2'	The next shelf is being described.
#23 #27	PAC+1++PU' PCI+41G'	
#30	GIN+DA+8716532001157'	
#31 #35	LIN+1++< <i>GTIN-2</i> >:SRV' QTY+12:15'	The shelf carries 15 units of GTIN-2.
1		

#### Goods with a variable weight

**Example**: The supplier delivers 16 trays of apples  $(= 16 \times GTIN-1)$ , representing 201.365 kg in total.

	•	
#22	CPS+2+1'	Description of 1st packing
#23	PAC+1++201'	The packing consists of a pallet 80 x 120 cm
#24	MEA+PD+AAC+KGM:201.365'	the pasiting consists of a panet of X also sin
	OPTIONAL	
#27	PCI+33E'	
#30	GIN+BJ+SSCC-1'	TI
#27	PCI+41G'	The logistic unit is identified by SSCC-1
#30	GIN+DA+ <i>nGRAI-1'</i>	The pallet type is identified by nGRAI-1
#31	LIN+1++< <i>GTIN-1</i> >:SRV'	The logistic unit carries 16 units of GTIN-1 (=16 trays), representing 201.365 kg
#32	PIA+1+LOT730:NB'	(=16 trays), representing 201.365 kg
#34	MEA+PD+AAC+KGM:201.365'	
	REQUIRED	
#35	QTY+12: <b>16'</b>	
#38	DTM+361:201312310000:203'	

### **Corresponding GS1 logistic label:**



**Note:** Whenever possible, the 'order unit' and 'delivery unit' should be expressed in 'number of crates/cases/pallets/other' (GTIN) together with their 'exact weight/dimensions'.

**Note**: If it concerns a **delivery in bulk** for which the quantity can only be expressed in kg, I or m, the DESADV should express #35 QTY+12:1' and have its exact weight specified in #34 MEA+PD+AAC+KGM:<net weight>'.

#### 6. Goods subject to traceability requirements

### Example 1: Traceability of meat<sup>10</sup>

The supplier delivers 20 crates on a pallet, of which each crate contains 12 trays of minced meat. The net weight and traceability data is mentioned on line level.

**Note**: The example below shows (in red) the minimally required elements for meat (i.e. the 'batch or Sanitel number' for traceability purposes, and the 'best before date' for food safety). On top of that, the example shows (in blue) optional elements that can be mentioned for meat traceability (when relevant).

**CPS+3+2' PAC+1++**CR' 27 **PCI**+41G' GIN+DA+nGRAI-1' 31 LIN+1++<GTIN-1>:SRV' 32 PIA+1+LOT545:NB' REQUIRED 34 MEA+PD+AAC+KGM:5.365' REQUIRED QTY+12:12' 38 **DTM**+361:201309120000:203' REOUIRED DTM+X20:201309080000:203' 38 38 DTM+2BE:201309080000:203' 38 DTM+365:201309080000:203' 41 RFF+YC5: EEG93' 41 RFF+YC4:EEG93' 43 LOC+241+BE::5' 43 LOC+242+BE::5' 43 LOC+243+BE::5' 43 LOC+244+BE::5' 43 LOC+246+<GLN slaughterhouse>::9' LOC+246+014::60' 43 LOC+30E+<GLN cutting plant>::9' LOC+30E+014::60'

The packing is being described It concerns 1 crate



Batch number

Exact net weight of GTIN-1 in that crate 12 units (e.g. 12 trays of minced meat)

Best before date

Slaughter date Cutting date Packing date

Veterinary approval n° slaughterhouse Veterinary approval n° cutting plant Country of birth Country of fattening Country of slaughter Country of cutting

Slaughterhouse identification (either by GLN or COMEOS code)
Cutting plant identification (either by GLN or COMEOS code)

 $<sup>^{\</sup>rm 10}$  Note that the manual for 'identification and traceability of meat' can be found on

<sup>-</sup> Dutch: <a href="https://www.gs1belu.org/nl/downloads/manual/gs1-belgilux-handleiding-vleestraceerbaarheid">https://www.gs1belu.org/nl/downloads/manual/gs1-belgilux-handleiding-vleestraceerbaarheid</a>

<sup>-</sup> French: https://www.gs1belu.org/fr/downloads/manual/gs1-belgilux-manuel-tra%C3%A7abilit%C3%A9-viande

#### Example 2: Traceability of 'bulk meat that has to stay together'

The meat supplier delivers 32 crates on a pallet, of which the first 4 crates need to stay together (when delivered to the stores). The serialized crates are connected 'to one another' via additional identification ( $PCI+16+\underline{1}A$ ;  $PCI+16+\underline{1}B$ ; up to  $\underline{1}D$ ). The next 4 crates (containing pieces of bulk meat with the same GTIN and Sanitel  $n^{\circ}$ ) also need to stay together. These are assigned numbers  $\underline{2}A$ ,  $\underline{2}B$ ,  $\underline{2}C$  and  $\underline{2}D$ .

**Note:** This concerns a specific business case. It is only to be implemented if bilaterally agreed beforehand with the retailer. It is the case of bulk meat that doesn't *fit in/on* 1 logistic carrier (RTI/asset) but that has to stay together (when delivered to the stores). E.g. pieces of beef/pork/other type that are put in more than 1 crate but that need to stay together when delivered to the stores. It requires the use of **#27 PCI+16** which allows to connect *serialized* logistic carriers to one another.

	Т	
# 22 23	CPS+1' PAC+1'	General/entire consignment There is 1 logistic carrier
22 23 24 24 27 30 27 30	CPS+2+1' PAC+1++201' MEA+PD+AAC+KGM:580.100' OPTIONAL MEA+PD+T+KGM:3.200' DEPENDENT PCI+33E' GIN+BJ+ <sscc-1>' PCI+41G' GIN+DA+<ngrai-1>'</ngrai-1></sscc-1>	The first packing (pallet level) is being described. It concerns 1 pallet 80 x 120 cm  Tare weight (Only required in case of a 'wooden pallet carrying variable weight products' and provided it's bilaterally agreed beforehand).  The logistic unit is marked with SSCC-1.
22 23 24 27 30 27	CPS+3+2' PAC+1++CR' MEA+PD+AAC+KGM:19.960' OPTIONAL PCI+41G' GIN+DB+ <sgrai-1>' PCI+16+1A'</sgrai-1>	The pallet type is identified by nGRAI-1.  The packing within the pallet level (crate level) is being described.  It concerns a serialized crate identified by sGRAI-1.  This crate (assigned number '1A') should stay together with crates 1B, 1C & 1D.
23 24 27 30 27	PAC+1++CR' MEA+PD+AAC+KGM:19.530' OPTIONAL PCI+41G' GIN+DB+ <sgrai-2> \ PCI+16+1B'</sgrai-2>	The second serialized crate identified by sGRAI-2, and assigned number '1B' should stay together with crates 1A, 1C & 1D.
23 24 27 30 27	PAC+1++CR' MEA+PD+AAC+KGM:15.720' OPTIONAL PCI+41G' GIN+DB+ <sgrai-3>' PCI+16+1C'</sgrai-3>	The third serialized crate identified by sGRAI-3, and assigned number '1C' should stay together with crates 1A, 1B & 1D.
23 24 27 30 27	PAC+1++CR' MEA+PD+AAC+KGM:27.050' OPTIONAL PCI+41G' GIN+DB+ <sgrai-4>' PCI+16+1D'</sgrai-4>	The fourth serialized crate identified by sGRAI-4, and assigned number '1D' should stay together with crates 1A, 1B & 1C.
31 32 34 35	LIN+1++ <gtin-1>:SRV' PIA+1+<sanitel n-1="">:X2' REQUIRED MEA+PD+AAC+KGM:82.260' REQUIRED</sanitel></gtin-1>	These 4 crates contain pieces of bulk meat (GTIN-1).

38	QTY+12:1' DTM+361:201309120000:203' REQUIRED	For traceability purposes and food safety, both Sanitel n° (or batch n°) and best before date are specified. Other information elements are optional.
22 23 24 27 30 27	CPS+4+2' PAC+1++CR' MEA+PD+AAC+KGM:19.160' OPTIONAL PCI+41G' GIN+DB+ <sgrai-5>' PCI+16+2A'</sgrai-5>	Still on crate level. The fifth serialized crate identified by sGRAI-5, and assigned number '2A', should stay together with crates 2B, 2C & 2D.
23 24 27 30 27	PAC+1++CR' MEA+PD+AAC+KGM:18.610' OPTIONAL PCI+41G' GIN+DB+ <sgrai-6>' PCI+16+2B'</sgrai-6>	The sixth serialized crate identified by sGRAI-6, and assigned number '2B', should stay together with crates 2A, 2C & 2D.

## **Example 3: Traceability of fish**

**Note**: Following data must be available to guarantee fish traceability.

- exchanged as transactional data (EDI) in the DESADV:
  - o batch
  - quantity & net weightbest before data

  - o initial freezing data (if frozen fish)
  - o catch area
- exchanged as master data using for example GDSN and hence not mentioned in the DESADV:
  - o fish specy
  - catch method

22	CPS+3+2'	The packing is being described
1		The packing is being described
23	<b>PAC</b> +1++CR'	It concerns 1 crate
27	<b>PCI</b> +41G'	
30	<b>GIN</b> +DA+ <i>nGRAI-1</i> '	
31	LIN+1++ <gtin-1>:SRV'</gtin-1>	
32	PIA+1+LOT545:NB'	Batch number
33	<b>IMD</b> +C++21:X59:400'	Fish catch is area 21 (=Northwest Atlantic) see http://www.fao.org/fishery/area/search/en
34	<b>MEA</b> +PD+AAC+KGM:16.765'	Total net weight of 50 fishes in the crate
35	<b>QTY</b> +12:50'	Number of fishes in the crate
38	<b>DTM</b> +361:201912310000:203'	Best before date

#### 7. Direct delivery to a store

**Note**: For **direct store deliveries**, it suffices to indicate the store's GLN in #9 NAD+DP, which is by the way in line with the recommendations of GS1 NL and GS1 FR.

### 8. Cross docking & transshipment (synonym 'flux alloti')

Cross docking implies that only 1 ultimate destination was specified in the order, whereas transshipment implies that the goods are intended for 'n' ultimate destinations.

**Note**: For **cross docking** or **transshipment**, use indication #2 BGM+**YA6** (instead of BGM+351). As for the ultimate destination(s), use

- (#9) NAD+UC in case of cross docking (for '1' ultimate destination).
- (#43) LIN.LOC+7' in case of transshipment. Specify on line level for which store the logistic unit (SSCC) is ultimately intended.

Notice that #9 NAD+DP specifies the GLN of the delivery address (where the goods will be delivered in the first place).

The SSCC may contain goods for only 1 store.

	1	
1 2 3 3 3 7	UNH+5174+DESADV:D:01B:UN:EAN007' BGM+YA6+2820+9' DTM+137:201305300000:203' DTM+2:201305300000:203' DTM+17:201305300000:203' RFF+ON:1202'	Message header The cross docking/transshipment DESADV number Message date 30th of May 2013 Requested delivery date 30th of May 2013 Estimated delivery date 30th of May 2013 DESADV is related to order number 1202
9 9	NAD+BY+5411111000002::9' NAD+SU+5422222000005::9' NAD+DP+5411111000115::9'	Buyer identified by GLN 5411111000002 Supplier identified by GLN 5422222000005 Delivery party identified by GLN 5411111000115
22	CPS+1' PAC+2'	General/entire consignment There are 2 (loaded) logistic carriers
22 23 27 30	CPS+2+1' PAC+1++201' PCI+33E' GIN+BJ+ <sscc-1>'</sscc-1>	The first packing is being described It concerns 1 pallet 80 x 120 cm Logistic Unit is marked with SSCC-1
27 30	PCI+41G' GIN+DA+nGRAI-1'	The pallet type is identified by nGRAI-1
31 32 35 38	LIN+1++ <gtin-1>:SRV' PIA+1+LOT545:NB' QTY+12:27' DTM+361:201309120000:203'</gtin-1>	
43	LOC+7+ <gln store="">::9'</gln>	The articles on this SSCC are intended for store X.

As for the **GS1 logistic label**, for some retailers it is desirable to have the 'GLN of the ultimate recipient' together with its name in the free text part on the label. Optionally this could also be encoded. (<u>barcodes@qs1belu.orq</u>).

#### 9. Backhauling

**Note**: For **backhauling** (meaning 'the buyer picks up the goods'), the GLN of the 'pickup address' is to be specified (via #9 NAD+SF).

Optionally, the supplier may add the explicit mention that 'the buyer picks up the goods' (via #14 TOD+4, collected by customer) and 'the date on which the goods are expected to be shipped' (via #3 DTM+11, despatch date).

Note that a collection date should be arranged beforehand. Under no circumstance should the DESADV be used as a way to agree a pickup date.

1	UNH+5174+DESADV:D:01B:UN:EAN007'	
2	<b>BGM</b> +351+2310+9'	
3	<b>DTM</b> +137:201305300000:203'	
3	<b>DTM</b> +2:201306100000:203'	
3	DTM+11:201306100000:203'OPTIONAL	
7	RFF+ON:1202'	
9	NAD+BY+5411111000002::9'	The place of delivery (irrespective of the buyer taking
9	NAD+SU+5422222000005::9'	care of transport) is still the buyer's DC/store.
9	<b>NAD</b> +DP+5411111000115::9'	The GLN of the NAD+SF is to be considered as the
9	NAD+SF+5422222000005::9'	pickup address.
14	TOD+4' OPTIONAL	'Collected by customer'
22	CPS+1'	General/entire consignment
23	PAC+2'	There are 2 logistic carriers
22	CPS+2+1'	The first packing is being described
23	<b>PAC</b> +1++201'	It concerns 1 pallet 80 x 120 cm
27	PCI+33E'	
30	GIN+BJ+ <sscc-1>'</sscc-1>	Pallet is marked with SSCC-1
31	LIN+1++ <gtin-1>:SRV'</gtin-1>	
32	PIA+1+LOT545:NB'	
35	QTY+12:27'	
38	<b>DTM</b> +361:201309120000:203'	

#### 10. Home delivery

In case of home delivery an end consumer orders goods on the website of the retailer and indicates that the goods:

- have to be delivered at home (delivery address = invoice address)
- have to be delivered at an alternative address like the house of a relative or at work (delivery address ≠invoice address)
- will be picked up in one of the stores of the retailer

The retailer sends the order to the supplier who needs to deliver the goods on the indicated location.

#### Example 1: delivery at home

1	 UNH+4102+DESADV:D:01B:UN:EAN007'	
2	<b>BGM</b> +351+2304+9'	
3	<b>DTM</b> +137:201405300000:203'	
3	<b>DTM</b> +2:201405300000:203' OR OPTIONAL	Requested delivery date and time OR
	<b>DTM</b> +2:201405301200201405301800:719'	Requested delivery date and part of the day
3	<b>DTM</b> +17:201405300000:203'OR OPTIONAL <b>DTM</b> +17:201405301200201405301800:719'	(when end consumer can choose a time slot) Estimated delivery date and time OR
7	RFF+ON:1202'	Estimated delivery date and part of the day (relevant when there is no "track & trace"
		solution)
		(2) DP: dummy GLN with no extra attributes
9	NAD+BY+5411111000004::9'	=> delivery address end consumer = invoice
9	NAD+SU+5422222000005::9'	address end consumer
9	NAD+DP+0000000000000::9'	
9	NAD+UC+0000000000000::9++	(1) UC: dummy GLN => home delivery order.
	NAME END CONSUMER+	Name and address of the end consumer.
	STREET AND NR+CITY++POSTAL	
22	CDE+COUNTRY CODE' CPS+1'	
23	PAC+1'	
22	CPS+2+1'	
23	PAC+1++CT'	
27	PCI+33E'	
30	GIN+BJ+154222220008613709'	
31	LIN+1++5422222000013703	
35	QTY+12:40'	
31	LIN+2++5422222002009:SRV'	
35	OTY+12:10'	
	1	1

#### Example 2: delivery at an alternative address

```
UNH+4102+DESADV:D:01B:UN:EAN007'
2
    BGM+351+2304+9'
3
    DTM+137:201405300000:203'
    DTM+2:201405300000:203' OR OPTIONAL
3
                                              Requested delivery date and time OR
     DTM+2:201405301200201405301800:719'
                                              Requested delivery date and part of the day
                                              (when end consumer can choose a time slot)
3
    DTM+17:201405300000:203' OR OPTIONAL
                                              Estimated delivery date and time OR
     DTM+17:201405301200201405301800:719'
                                              Estimated delivery date and part of the day
7
    RFF+ON: 1202'
                                              (relevant when there is no "track & trace"
                                              solution)
9
    NAD+BY+5411111000004::9'
    NAD+SU+5422222000005::9'
9
                                              (2) DP: dummy GLN with extra attributes =>
9
    NAD+DP+00000000000000::9++
    NAME RELATIVE OR COMPANY EMPLOYER
                                              delivery address end consumer ≠ invoice
                                              address end consumer
    END CONUMER +
    STREET AND NR+CITY++POSTAL
                                              This is the address of a relative or the
    CODE+COUNTRY CODE'
                                              address of the company the end consumer
                                              works.
9
    NAD+UC+00000000000000::9++
                                              (1) UC: dummy GLN => home delivery
    NAME END CONSUMER+
                                              order.
    STREET AND NR END CONSUMER+CITY++
                                              Name and address of the end consumer
     POSTAL CODE+COUNTRY CODE'
```

### Example 3: pick up in the shop

1 2 3 3 3	UNH+4102+DESADV:D:01B:UN:EAN007' BGM+351+2304+9' DTM+137:201405300000:203' DTM+2:201405300000:203' OR OPTIONAL DTM+2:201405301200201405301800:719' DTM+17:2014053010000:203' OR OPTIONAL DTM+17:201405301200201405301800:719' RFF+ON:1202'	Requested delivery date and time OR Requested delivery date and part of the day Estimated delivery date and time OR Estimated delivery date and part of the day (relevant when there is no "track & trace" solution)
9 9 9	NAD+BY+5411111000004::9' NAD+SU+5422222000005::9' NAD+DP+5411111000559::9'	(2) DP: real GLN => delivery address end consumer ≠ invoice address end consumer
9	NAD+UC+000000000000::9'	The alternative delivery address is a shop.  (1) UC: dummy GLN => home delivery order.

#### Non-hierarchical DESADV

Normally a DESADV should describe the consignment in a hierarchical way. This means it describes logistic units which are combinations of trade items and logistic carriers.

When there is a lack of functionality in the ERP system to make a link between trade items and logistic carriers during the picking process, it can be impossible to describe those logistic units.

In that case the non-hierarchical description of a consignment can be used as a temporary solution if the supplier gets the specific permission of the retailer.

CPS+1++4' means that only the number of logistic carriers and trade items in the consignment are described without indication which trade item is located on which logistic carrier. On other words: there are no logistic units being described.

	<b></b>	
1	UNH+5174+DESADV:D:01B:UN:EAN007'	
2	BGM+351+2310+9'	
3	DTM+137:201305300000:203'	
3	DTM+2:201305300000:203'	
3	DTM+17:201305300000:203'	
7	RFF+ON:1202'	
9	NAD+BY+5411111000002::9'	
9	NAD+SU+5422222000005::9'	
9	NAD+DP+5411111000115::9'	
22	CPS+1++4'	No packaging hierarchy
23	PAC+2'	The consignment consists out of 2 logistic
		carriers.
31	LIN+1++5422222001001:SRV'	
35	QTY+12:27'	
31	LIN+2++5422222001001:SRV'	
35	QTY+12:13'	
31	LIN+3++5422222002003:SRV'	
35	QTY+12:10'	

#### 11.About

## How to cover *different* best before dates and/or batch numbers within one GTIN?

In the DESADV: Specify for each different best before date and/or batch number, the GTIN and its corresponding quantity. How? By repeating the LIN segment group with the GTIN and specifying its quantity, best before date and batch number.

On the 'GS1 logistic label for a uniform pallet': in the case of different 'best before dates', either mention the 'most critical date' or 'no date at all'. In the case of different batch numbers, don't mention any batch number.

## What if more or less goods are despatched in regards to what was ordered?

Only mention the quantity that is really despatched. The EDI Committee decided to remove the QVR segment (allowing to indicate discrepancies) from the DESADV documentation. (Cf. 25/10/2013)

Note: Trading partners should bilaterally agree beforehand whether or not 'excess or missing quantity' is acceptable, and in the latter case, if backorders are used (and how they should be dealt with).

#### What if the delivery contains free goods?

Only mention the total despatched quantity (QTY+12). There is no distinction for free goods. The EDI Committee decided to remove code value 192 from the QTY segment. This is to avoid unnecessary complexity (e.g. when the supplier delivers less goods than ordered, which might affect the commercially agreed number of free goods). (Cf. 14/02/2014)

# What if the supplier delivers *promotional* articles (having the *same* GTIN as the regular article)?

There is no specific indication for these promotional articles. The EDI Committee decided to remove the indication for 'promotional variant number' from the DESADV. (Cf. 25/10/2013)

#### What if goods are delivered 'in consignment'?

For goods delivered in consignment, there is no specific indication in the DESADV.

### How to cover 'consumer empties'?

There is no specific indication for consumer empties. The EDI Committee decided that consumer empties should not be made explicit in the DESADV. (Cf. 25/10/2013 & 05/05/2015)

# What if the logistics service provider (LSP) did not load all prepared pallets (but the DESADV is already sent)?

The supplier is to contact the customer to inform him/her.

Whose GLN to mention if the logistics service provider (LSP) of the supplier prepared the logistic units and sent the DESADV?

Optionally specify the GLN of the LSP by using NAD+DEQ (shipper). Possibly useful for the Receiving advice in case goods got damaged during transport.